

A Reflection of History: Fluctuations in Greek Sovereign Risk between 1914 and 1929

Olga CHRISTODOULAKI, Haeran CHO and Piotr FRYZLEWICZ

GreeSE Paper No.50

Hellenic Observatory Papers on Greece and Southeast Europe

SEPTEMBER 2011



Table of Contents

ABSTRACT	iii
1. Introduction	1
2. Historical Context	3
3. Overview of the Data	9
4. Detecting Breakpoints	16
4.1. Railways Loan Time Series Analysis	16
4.2. Bonds Loan Time Series Analysis	20
4.3. Refugee Loan Time Series Analysis	21
5. Breakpoints and Historical Events	27
5.1. Expectations and Reality: Political Rhetoric versus Market Forces	30
5.2. The Debacle	31
5.3. Credibility, Commitment and Institutions: Market Reception	33
6. Conclusion	40
Appendix	42
References	43
Archival Sources	46

Acknowledgements

This article has benefited from suggestions and comments on earlier versions from Nicholas F. R. Crafts and William P. Kennedy. This version of the paper was presented at the Sixth SEEMHN Conference in Bucharest in March 2011. The usual disclaimer applies.

A Reflection of History:

Fluctuations in Greek Sovereign Risk between 1914 and 1929

Olga Christodoulaki#, Haeran Cho* and Piotr Fryzlewicz†

ABSTRACT

Time series of daily data for Greek sovereign risk have been compiled and analysed statistically to shed light on the way that historical events, political and institutional changes, determined creditworthiness of the Greek government on the London stock market from the start of the Great War until the Great Crash. No a priori important dates were specified. The Asia Minor campaign and its aftermath exerted a strongly negative impact on the value of Greek sovereign debt and as a result the risk premium increased rapidly. Statistical analysis shows that investors acted upon news of fiscal performance and public debt developments. Unforeseen political changes influenced market participants' expectations. By institutional innovations such as the adoption of the Gold Exchange Standard and the establishment of a central bank de novo did not result in any quantitative market response. However, stabilisation and the concomitant institutional reforms were gradually factored into the market price of Greek sovereign debt traded in London and as a result the creditworthiness of the Greek government steadily improved.

<u>Keywords</u>: Sovereign Risk, Sovereign Debt, Financial Markets, Institutions, Breakpoints

<u>JEL Codes</u>: N24, F34, F35, G14, G15

[#] Department of Economic History, London School of Economics and Political Science

^{*} Department of Statistics, London School of Economics and Political Science

[†] Department of Statistics, London School of Economics and Political Science

Correspondence: Olga Christodoulaki, Department of Economic History, London School of Economics, Houghton Street, London WC2A 2AE, e-mail: <u>o.christodoulaki@lse.ac.uk</u> or <u>chr_olga@otenet.gr</u>

A Reflection of History: Fluctuations in Greek Sovereign Risk between 1914 and 1929

1. Introduction

The aim of this paper is to explore the way that historical events including political and institutional changes influenced market participants' expectations of the capacity of the Greek government to honour its debt obligations, thereby determining Greek sovereign risk on the London market from the start of the Great War until the Great Crash. At a time when the sovereign debt crisis of the European periphery has made both policy makers and European Union citizens observe nervously the default risk of those countries, a historical perspective which combines a statistical analysis of the way that country risk has fluctuated in the past with an examination of the factors that influenced investors' behaviour seems all the more essential.

Three time series of Greek sovereign risk have been compiled by using newly collected data on Greek government loans denominated in gold and traded on the London Stock Exchange, benchmarked against the British consol. The data is from daily observations and was collected by hand from *The London Times* and the *Stock Exchange Daily Official List*.² The three time series of country risk constructed were considered statistically in isolation from their historical context. No dates were specified *a priori* as significant. The period in question is historically complex. For Greece in particular it includes wars, military triumph and final defeat as well as political and monetary upheaval. It ends

⁻

² The Times, British Library of Economic and Political Science; the Stock Exchange Daily Official List deposited at the Guildhall library.

with Greece experiencing a period, albeit short-lived, of political and monetary stability.³

The underlying assumption here is that information which affects a security's expected pay-off is incorporated into its price. Hence, this work contributes to the literature which combines historical data with statistical evidence, to examine the way that news interacts with capital markets to determine asset prices. It complements the existing literature by examining the period from the outbreak of the First World War until the advent of the Great Depression. In this way, it extends earlier analysis of the sovereign debt of economies during the classical period of the Gold Standard into an adjacent but very different historical era. The paper makes a further contribution through the data it employs. This is the first time that daily time series for Greek sovereign risk have been compiled and presented in such a systematic way. Finally, it introduces to the literature of economic history a new statistical method that can be used to detect time series breakpoints.

The country risk time series analysed here show that military defeat and its aftermath exerted a strongly negative impact on the value of Greek sovereign debt traded on the London market and that consequently the Greek default risk soared. The statistical analysis demonstrates that announcements relating to the fiscal strength of the country and on public debt developments as well as unexpected political events in Athens did influence investors' expectations. By contrast, the establishment of a central bank *de novo* and *de jure* introduction of the Gold Exchange Standard did not produce any quantitative market response. Research into the London press of the period establishes that market participants were able to stay very well informed about developments in

³ For more on the historical period see Section 2.

⁴ Willard, Guinnane and Rosen (1996, p. 1002). See also Fama (1991).

⁵ Waldenstrom and Frey (2008); Frey and Waldenstrom (2004); Oosterlinck (2003); Brown Jr and Burdekin (2002); Weidenmier (2002); Brown Jr and Burdekin (2000); Frey and Kucher (2000a); Sussman and Yafeh (2000); Weidenmier (2000); Wells and Wills (2000); Willard, Guinnane and Rosen (1996) to name but a few. For a brief summary of papers mentioned above see Waldenstrom and Frey (2008, p.109) and Frey and Waldenstrom (2004, p. 51).

⁶ Mauro, Sussman and Yafeh (2006); Mauro, Sussman and Yafeh (2002); Sussman and Yafeh (2000).

Greece.⁷ Formal announcements on institutional changes such as the adoption of the Gold Exchange Standard and the establishment of a central bank could hardly contain new information. These reforms generally take a long time to be promulgated and need to be ratified by parliament. Market actors observed and evaluated every step taken towards reconstruction. As a result, stabilisation and the concomitant institutional reforms were gradually factored into the market price of Greek government debt traded on the London Stock Exchange and as a result the risk premium demanded by investors steadily fell.

The remainder of the paper is organised as follows. Section 2 provides a brief history of the period under consideration while Section 3 describes the data employed. The method followed in the statistical analysis is developed in Section 4 and the results are presented. In Section 5 the breakpoints located in the time series are discussed and correlated to news that influenced investors' expectations. The paper finishes with some concluding remarks.

2. Historical Context

When the guns fell silent on the western front late in 1918, Greece was on the winning side and its government was led by Eleftherios Venizelos. 'Unprecedented prosperity and reckless optimism' prevailed, as the end of the Great War coincided with territorial expansion and economic prosperity. The creation of a Greater Greece in the Near East, a long-standing national aspiration that had been embraced by most political leaders since Independence, seemed within reach. In May 1919 Greek troops disembarked in Smyrna and the Treaty of Sèvres granted Greece sovereignty over Thrace as far as the Chatalja line. At that time the drachma maintained its pre-war parity and had become a symbol of the country's economic vigour.

_

⁷ See Christodoulaki and Penzer, (2004).

⁸ Cited in Mazower (1991, p. 62); Mears (1929, p. 48).

Careful analysis, however, shows up contradictory evidence of macroeconomic weakness. Between 1914 and 1919 the price level had more than tripled and the currency in circulation had increased more than fivefold. The increase in the money supply did not cause any concern to the monetary authorities, who believed at the time that the stability of the drachma was indisputable.

The jubilation of victory at the end of the war temporarily concealed the extent of the national schism created by the greater conflict. This schism had literally split the country in two: the Premier of the country Eleftherios Venizelos had aspired to a policy of intervention on the side of the Allies while the King had been in favour of the country remaining neutral. The Premier believed in the final victory of the Entente, bring territorial gains to Greece, whilst the King had faith in Germany's military supremacy. This crisis had come to a head in 1916-17. King Constantine was forced to leave the country and in June 1917, the Venizelos government declared war on the Central Powers.

A few months after the signing of the Treaty of Sèvres in November 1920, Venizelos was overwhelmingly defeated in a general election. This general election which brought the Populist Party to power, together with the unexpected death of the young King Alexander who had succeeded his father, paved the way for the return of the exiled King Constantine to Athens. Following a referendum held on 22nd November (Julian)/5th December (Gregorian)¹¹ 1920, King Constantine was officially returned to the Greek throne. Immediately, the Allied governments warned Athens that the repatriation of King Constantine meant that they no longer considered themselves bound by the Treaty of Sèvres. Greece would also encounter a

⁹ For further details see Bochotis (1999, pp. 83-95); and Yanoulopoulos (1999, pp. 125-9).

¹⁰ For further details see Bochotis (1999, pp. 98-100); and Yanoulopoulos (1999, p. 132).

¹¹ At the time, Greece was following the Julian calendar which lagged 13 days behind the Gregorian that was used by almost all of the rest of Europe. Greece introduced the Gregorian calendar on 16th February 1923, which thus became 1st March. During the period in question, when Greece was following the Julian calendar, dates are given for both calendars. It should be emphasized that the data collected, both the time series employed and the press cuttings gathered, come from London publications which used the Gregorian calendar.

financial embargo and cancellation of the war debt agreements.¹² Political historiography and military sources relate subsequent events in Asia Minor to the return of the pro-German King to the Greek throne. Careful examination, however, of geopolitical developments in the area in late 1920 does not support the view that the outcome of the election had a catalytic effect on the course of history.¹³

The Greek army marched into the interior of Asia Minor meeting little resistance but giving time for Mustapha Kemal to prepare his army for an attack. In August 1922, the army of Ataturk launched its final offensive.¹⁴ Hundreds of thousands of people fled the Turkish advance. Many of them headed to Smyrna believing that they would be protected there. On 27th August (Julian)/9th September (Gregorian), the Turkish army entered Smyrna in pursuit. What followed is vividly described in history books and in the press of the day. The panic and desperation culminated on 31st August (Julian)/13th September (Gregorian) when Smyrna was set ablaze. A mass of destitute refugees, allegedly 300,000 people, had already gathered at the port, desperately seeking any kind of craft on which to escape the horror. 15 As a consequence hundreds of thousands of refugees, chiefly women, children and old men arrived on the Greek islands near Asia Minor or reached Pireaus. In January 1923, a convention was signed at Lausanne which provided for a compulsory exchange of populations between Greece and Turkey, recognising in this way, a process that to a great extent had already occurred. 16 In a very short period of time, the population of Greece had increased by twenty per cent.17

¹² Yanoulopoulos (1999, pp. 270-1); and History of the Greek Nation (1978, p. 150). For more on the war debt agreements or 'Book Credits' as they are known in the literature see Pantelakis (1988).

¹³ Yanoulopoulos (1999, p. 273).

¹⁴ For more on the Greek campaign in Asia Minor see Margaritis, (1999, pp. 177-86); and History of the Greek Nation (1978, pp. 157-233).

¹⁵ History of the Greek Nation (1978, pp. 236-9).

¹⁶ Mazower (1991, pp. 61-2); and Pentzopoulos (1962, p. 61-71).

¹⁷ For more on the impact of refugees on the Greek economy see Hadziiossif (2002, pp. 8-57).

The 'Catastrophe,' as the Asia Minor debacle is known in Greece, had an immediate impact upon Greek politics. A faction of military officers, supporters of Venizelos, formed a Revolutionary Committee, deposed the Royalist government in Athens and assumed power on 15th (Julian)/28th September (Gregorian) 1922. King Constantine was forced to abdicate, this time in favour of his eldest son, and left Athens for the last time.

At first, private initiative and philanthropic organisations provided relief for refugees. It soon became apparent, however, that huge resources would be needed for the resettlement of the more than a million people, who had by this time crossed the Aegean Sea from Asia Minor. As Figures 1 and 2 show, late in 1922 the creditworthiness of the Greek government on the London market was very low. Greek sovereign risk had rocketed to nearly 21 per cent, reflecting the political, economic and financial distress that prevailed in Athens. In February 1923 Greece approached the Council of the League of Nations hoping to float an international loan under its aegis for the settlement of refugees. The negotiations with the League were protracted and the Geneva Protocol was only signed in September 1923. The League scheme implemented in Greece as a result was mainly confined to the settlement of refugees.

_

¹⁸ For further information see Pepelasis Minoglou (1993, pp. 64-99); and Minoglou Pepelasi (1989, pp. 331-66).

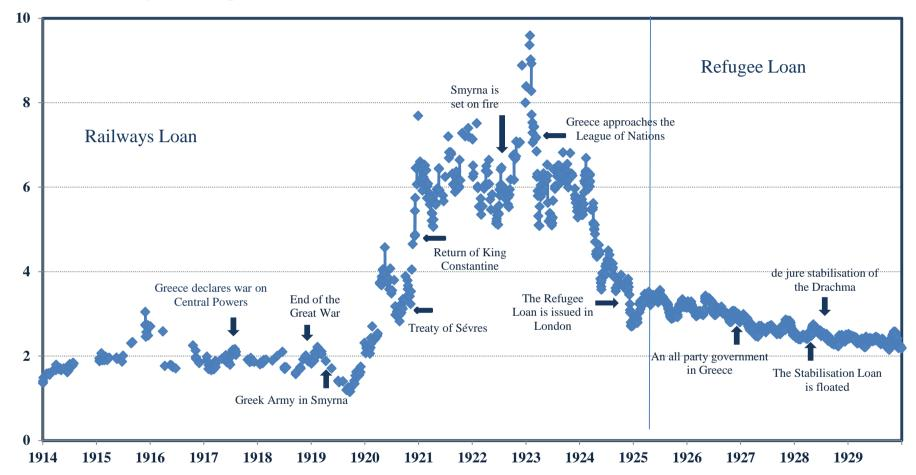


Figure 1. Railways & Refugee Loans, 1914-1929

<u>Notes</u>: Sovereign risk is defined as the yield difference between the Greek loan indicated above and the British consol. <u>Sources</u>: See text. The period that followed the Asia Minor campaign is characterised by political and monetary instability. ¹⁹ One short-lived government after another assumed control of the country until June 1925, when General Pangalos with the help of a few officers seized power and established a dictatorship. Fourteen months later, General Pangalos was himself overthrown by a military coup d'état organised by another officer, General Condylis. Condylis immediately declared himself in favour of a return to normal political conditions by holding parliamentary elections. In December 1926 and for the first time since 1915, Venizelists and Anti-Venizelists, Republicans and Monarchists co-operated and formed a coalition government. The priority that united these politicians, in spite of their deep-rooted differences, was the stabilisation of the drachma, the Greek currency having lost approximately 95 per cent of its pre-war value by mid-December 1926.

In the Spring of 1927 the Greek authorities resorted to the League of Nations for a second time to obtain an international loan under its auspices to stabilise the drachma and to continue the work of settling the refugees. The reconstruction scheme prepared by the Financial Committee was a typical League stabilisation plan, comprising as it did institutional reforms focused mainly on the central banking system and the flotation of an international loan. In the Greek example, however, there was a domestic twist on the League's norms; reorganisation of the issuing bank in Greece, as recommended by the Financial Committee, led to the establishment of a fully-fledged central bank *de novo*. The Bank of Greece opened its doors for business on 14th May 1928, two days after the drachma was *de jure* stabilised.²⁰

¹⁹ For the political conditions see Daphnes (1955).

²⁰ For more on the establishment of the Bank of Greece see Christodoulaki (2002).

3. Overview of the Data

Three time series, each representing a Greek Government loan denominated in gold and traded on the London market, the most important borrowing market for the Greek government in the 1920s, have been compiled. All three loans were issued after the establishment of the International Financial Commission. They are known as the Railways Loan, the Bonds Loan and the Refugee Loan, the latter floated in late 1924. In addition, data has been collected on the British consol as a default-free government loan in order to construct time series for Greek sovereign risk. The three Greek government loans concerned are presented in Table 1.

In spite of the economic and monetary turmoil in the country, the Greek government serviced its debt obligations throughout the period in question here according to the terms and conditions laid down at the outset. In fact, both the Railways and the Refugee loans were under the direct control of a nineteencentury institution, the International Financial Commission, which was responsible for servicing the loans under its care. The International Financial Commission (I.F.C.) was an international body, established in 1898 under the Law of Control that was introduced following the Greek government's default in 1893. Its members were originally appointed by the governments of Great Britain, France, Germany, Austria-Hungary, Italy and Russia. This Commission assumed responsibility for servicing the Greek public debt that was placed under its jurisdiction. Accordingly, the Greek government assigned

-

²¹ Greek public debt denominated in gold and traded on stock exchanges during the period in question can be divided into three categories. The first category consists of the 'Old Loans' as the loans contracted before the introduction of the Law of Control in 1898 are known. The second category includes loans that were issued after 1898 and placed under the aegis of the International Financial Commission. Finally, the third category comprises of loans that were not issued under the supervision of the I.F.C. The interest rate paid each year on the 'Old Loans' fluctuated between the minimum rate defined by the Law of Control and the original nominal interest rate of the loan. For this reason no loans issued before 1898 have been included here. For more information on the loans issued before 1898 see Christodoulaki and Penzer (2004, pp. 15-16 and p. 60).

²² After 1921, the I.F.C. was confined to members from Great Britain, France and Italy.

a large part of its public revenues to the I.F.C., which administered them in accordance with the terms of the Law of Control.²³

Table 1: Description of the Loans

	Railways Loan	Bonds Loan	Refugee Loan	
Year of Issue	1902 & 1904	1910	1924	
Amortisation (years)	98	50	40	
Coupon Rate	4 %	4 %	7 %	
Sum Authorised	£2,250,000	£5,955,000	£12,300,000	
Sum Issued	£2,183,280	£4,367,000	£12,300,000	
Price of Issue	83.50%1	86.50 %	88 % ²	
Comments	Purchases possible if quoted below par.			
Comments	Repayable at par by ballot every six months.			

Notes: 1 The March 1902 issue was at 83½ per cent whilst the amount that was floated in June 1904 was at 84 per cent. 2 Price of issue in London and New York. The portion floated in Athens was issued at 86 per cent.

Sources: Wynne (1951, pp. 347-50); Andreades (1939); Aggelopoulos (1937); Stefanides (1930); The Stock Exchange Year-Book (1928, pp. 146-7); The Stock Exchange Official Intelligence (1928, pp. 124-5); and Corporation of Foreign Bondholders (1926, pp. 199-203).

The flotation of the Railways Loan was authorised by law in 1900 and was aimed at the construction and running of a railway from Piraeus to Demerly. The sum authorised was 2,250,000 pounds sterling. In the end a total of £2,183,280 was issued at a four per cent interest rate. A first tranche of the loan was issued in March 1902 at 83½ per cent and later, in June 1904, a second was floated at 84 per cent.²⁴

This was the first attempt by the Greek government to raise capital from the international financial markets since the introduction of the Law of Control in

10

²³ Wynne (1951, pp. 320-5); Andreades (1939, pp. 482-6); and United Kingdom, House of Commons (1898, pp. 11-3).

For more see The Stock Exchange Official Intelligence (1928, p. 124); Corporation of Foreign Bondholders (1926, pp. 199-200); The Stock Exchange Official Intelligence (1916, p. 117); Stefanides (1930, p. 201).

1898. Therefore, it was placed under the direct control of the I.F.C. and special attention was paid to the guarantees assigned. The Railways Loan was redeemable at par over a period of ninety eight years in tranches drawn by lot every six months or by purchase in the open market, if the price was below par. The Greek government reserved the right to pay off all outstanding bonds at par at any time on six months' notice.

The Bonds Loan was authorised by the Law of 19th March 1910. Its interest rate was four per cent and was redeemable at par in fifty years by lot twice a year commencing in 1912 or by purchase when the price was below par. The Greek government could increase the sinking fund or pay off all or part of the loan at par after January 1921 on at least three months' notice. Although this loan was secured by the surplus of tax revenues assigned to the I.F.C. it was not placed under their direct control.²⁵

The Refugee Loan was issued under the auspices of the League of Nations late in 1924. This loan was raised to provide funds for the resettlement of refugees who came to the country after the Asia Minor debacle. A special body, the Refugee Settlement Commission, was established to administer the proceeds of this loan. The Refugee Settlement Commission was an autonomous body, its statutes having been developed by the Financial Committee of the League of Nations and it was under the strict supervision of the League Council. The total sum issued was £12,300,000. The price at issue was 88 per cent in London and New York and 86 per cent in Athens. A substantial part of the loan (£7,500,000) was issued in London. The rest was floated in almost equal parts in Athens and New York.

_

²⁷ League of Nations (1945, p. 167).

²⁵ Wynne (1951, p.348); Andreades (1939, pp. 552-4); Aggelopoulos (1937, p. 30); Stefanides (1930, pp. 202-3); The Stock Exchange Official Intelligence (1928, p. 124); Corporation of Foreign Bondholders (1926, p.201); The Stock Exchange Official Intelligence (1916, p.118).

²⁶ For more information on the Refugee Loan see Pepelasis Minoglou (1993, pp. 64-99); Minoglou Pepelasi (1989); Wynne (1951, pp. 349-50); League of Nations (1945, pp. 74-6); and Stefanides (1930, pp. 234-5).

The Refugee Loan was under the direct control of the International Financial Commission.²⁸ Principal was repayable at par over a period of forty years by ballot every six months commencing September 1925.²⁹ The Greek government could increase its redemption after May 1936. It could also pay off the Refugee Loan on giving three months' prior notice.

Moody's Manual of Investments which at the time furnished investors with 'a key to the relative security and stability of particular investment bonds' valued the Refugee Loan as a safer investment than the other two Greek loans examined. Under their system of ratings, the Refugee Loan had a 'Baa' rating whilst the Railways Loan and the Bonds Loan had a 'Ba'. 30

All the time series compiled for this paper are composed of daily observations collected by hand from sources extensively used by contemporaneous market participants to assess the creditworthiness of the Greek government. The Railways and the Bonds Loan data come from *The Times* whilst the source of the Refugee Loan data is the *Stock Exchange Daily Official List*.³¹ They represent each day's final transaction as a percentage of par value. It should be noted that this is the first time that time series of daily data of Greek government bonds have been compiled and presented in such a systematic way.³²

The Refugee Loan time series employed starts on 29th April 1925, the first day that this loan was traded on the London Stock Exchange and finishes on 31st

_

²⁸ For the revenues assigned for the service of this loan see The Stock Exchange Year-Book (1928, pp. 146-7); The Stock Exchange Official Intelligence (1928, pp. 124-5); Corporation of Foreign Bondholders (1926, pp. 202-3).

²⁹ The Times, 'Greek Government 7% Refugee Loan of 1924', 8th December 1924.

³⁰ Moody's rating system (from highest to lowest) was: Aaa, Aa, A, Baa, Ba, B, Caa, Ca, C. See Moody (1926, pp. vii-xi, and p. 550).

³¹ *The Times* British Library of Economic and Political Science; the *Stock Exchange Daily Official List* deposited at the Guildhall library.

³² The first time that market prices of Greek government loans were presented in a systematic way was in Christodoulaki and Penzer (2004) where monthly data for three government loans namely the Monopoly Loan, the Bonds Loan and the 1914 Loan covering the period 1914 to 1929 and daily data of the Refugee Loan from 1925 until 1929 are analysed. Previous references in the literature to market prices of Greek government loans traded on the London Stock Exchange had been sporadic and failed to paint a fair picture of the period to which they refer. See for example Lazaretou (2005, pp. 229-30); Kostis (2003, p. 216); and Pepelasis Minoglou (1993, p. 73).

December 1929. By contrast with all other Greek loans traded on the London market, this loan was traded every day that the London Stock Exchange was open during the entire period in question. In fact, if the number of transactions that took place each day is used as a yardstick, then the seven per cent Greek Refugee Loan was one of the most popular loans on the London market.

The Railways Loan attracted investors' interest more than any other Greek loan issued before 1914. However, neither the Railways nor the Bonds loans were traded every working day of the London Stock Exchange during the period in question. See Table 6 in the Appendix for the total number of days each year that these two loans were traded on the London market. Therefore, for the period between 1914 and April 1925 when trading of the Refugee Loan commenced, two Greek loans, the Railways and the Bonds Loan, have been employed to examine how news influenced investors' expectations of the default risk of the Greek government. For the remaining period up to the end of December 1929 the Refugee Loan has been used. The three time series are plotted on Figures 1 and 2. On 30th July 1914 the outbreak of the First World War caused the London Stock Exchange to close and business was not resumed until early January 1915. Therefore the statistical analysis of the Railways Loan 1925.33 begins in January 1915 and finishes in **April** The analysis of the Bonds Loan starts even later in March 1917 (as there was no trading activity between April 1914 and February 1917) and ends in April 1925.³⁴

British consols have been used as default free bonds to construct time series of Greek sovereign risk. The time series of consols is composed of daily observations, which again represent the final transaction as a percentage of par value. They have been collected by hand from the same sources used for the

³³ To be specific the analysis of the Railways Loan covers the period between 21st January 1915 and 28th April 1925. In total during this period there are 571 observations available.

³⁴ There was trade in the Bonds Loan in the early months of 1914 although it was infrequent. The analysis of the Bonds Loan starts on 19th March 1917 and finishes on 27th April 1925. During this period as Table 6 in Appendix I shows, the Bonds Loan was traded on the London Stock Exchange on 361 days.

Greek government loans.³⁵ Special attention was paid to ensuing that the Greek loan and the matched consols were transactions that took place on the same date.

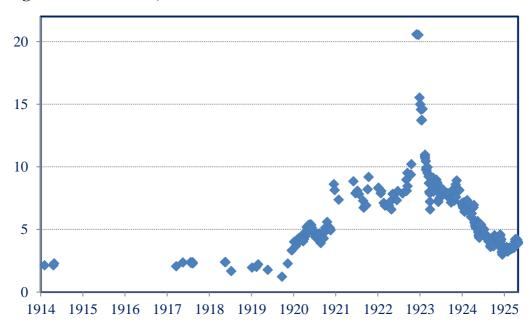


Figure 2: Bonds Loan, 1914-1925

<u>Note</u>: Sovereign risk is defined as the yield difference between the Bonds Loan and the British consol.

Sources: See text.

The sovereign risk can be defined as the yield differential between government bonds and the British consol or alternatively as a ratio of the yield of a government loan and the British consol. In the statistical analysis employed here the ratio of the yield of the Greek government bonds and the British consol has been used. There are, however, references to sovereign risk as a yield differential, since it illustrates investors' expectations of Greek government default risk more vividly. Both the Greek bonds' and the consols' yield was calculated by dividing the coupon rate by the market price. This is the best approximation of yield for bonds with an amortisation period of between forty and ninety eight years. More importantly, repayment of the

_

³⁵ For the period between 1914 and April 1925 the data on consols comes from *The Times* whilst for the remaining period the source is the *Stock Exchange Daily Official List*.

principal of all the three loans concerned was made by ballot twice a year and purchase of bonds of the Railways and the Bonds loans was also possible if the market price was below par value.

Archival material shows that policymakers in Greece observed the market price movements of the 1914 Loan and the Bonds Loan in order to evaluate the country's creditworthiness on the London market.³⁶ It also reveals that the National Bank of Greece, possibly in co-operation with the government, attempted to manipulate the market prices of Greek bonds twice during the period in question.³⁷ Certainly an organised intervention by the National Bank began in September 1924, three months before the flotation of the Refugee Loan.³⁸ A second intervention seems to have been planned to coincide with the issue of the Stabilisation Loan in January 1928.³⁹ The information available on these two market adjustments is summarised in Table 2.

Table 2: Support Purchases

	Sum Allocated for Bond Purchases	Loans Targeted	Amount Quoted of Loans Targeted in London	Total Amount of Greek Loans Quoted in London ³
September 1924 – Not Known ¹	£630,000	1914 Loan Bonds Loan	£883,900 ² £3,943,619 ²	£24,600,909 ⁴
Early 1928	£170,000	Not Known		£44,887,459 ⁵

Notes: 1 Market interventions must have been terminated early in December 1924 before the flotation of the Refugee Loan. 2 In September 1924. 3 The 1898 Loan is not included. The amount quoted for the 1898 Loan was £3,751,000 in September 1924 and £3,150,800 in January 1928. 4 This sum refers to September 1924 and includes the following loans: the 1881 Loan, the 1884 Loan, the 4% Monopoly Loan, the 4% Rentes Loan, the 1890 Loan, the Funding Loan of 1893, the Railways Loan of 1902, the National Loan of 1907, the Bonds Loan and the 1914 Loan. 5 This refers to January 1928 and includes the above loans plus the Refugee Loan of 1924.

<u>Sources</u>: See text; The Investor's Monthly Manual (January 1928, p. 12); The Investor's Monthly Manual (September 1924, p. 519).

³⁶ Emmanuel Tsouderos Archive, Bank of Greece, File 22: Tripartite Loan of 1928, 61: Document undated signed by Diomides, p.2.

³⁹ The Stabilisation Loan was issued on 31st January 1928 under the aegis of the League of Nations.

³⁷ Emmanuel Tsouderos Archive, Bank of Greece, File 22: Tripartite Loan of 1928, 61: Document undated signed by Diomides; Alexandros Diomides Archive, Greek Literary and History Archive, File 11, Document 16: Diomides writes to Kaphandares, 22nd December, 1927.

³⁸ The London portion of the Refugee Loan was issued in early December 1924.

4. Detecting Breakpoints

Banerjee, Lumsdaine & Stock (1992)40 propose a sequential four-step procedure for detecting structural breakpoints in time series data. This method essentially involves fitting autoregressive models in a moving window and identifying breaks sequentially. This four-step technique and its variations have been used in a growing number of papers which use historical time series to identify structural changes.41 This structural break detection process, however, involves some rather arbitrary choices including the order of the autoregression and the width of the window.

The method applied here to detect breakpoints in the time series of Greek sovereign risk was developed in Cho & Fryzlewicz (2011),42 which differs from the Banerjee, Lumsdaine & Stock four-step technique mainly in that it does not involve a subjective choice of window size.

4.1. Railways Loan Time Series Analysis

The Railways Loan dataset used covers the period from 21st January 1915 to 28th April 1925, though trading was uneven during this period with transactions occurring on 571 days out of a possible 3,060. The concatenation of the available data points is treated as the dataset in our analysis below.

Denote the time series of length T=571 as $\{X_t\}_{t=1}^T$. Since X_t is a time series with a very high degree of autocorrelation (which makes it challenging to detect breakpoints in its mean or trend), we first difference X_t, which reduces the autocorrelation, and look for changes in its variance by observing the behaviour of the 'local' variance estimate $Y_t = (X_{t+1} - X_t)^2/2$. See Figure 3,

16

⁴⁰ Banerjee, Lumsdaine and Stock (1992).

⁴¹ Among the papers that have adopted this four-step technique are the following: Grossman and Imai (2009); Burdekin (2006); Frey and Waldenstrom (2004); Oosterlinck (2003); Mauro, Sussman and Yafeh (2002); Brown Jr (2002); Brown Jr and Burdekin (2000); Frey and Kucher (2000a); Frey and Kucher (2000b); Sussman and Yafeh (2000); Wells and Wills (2000); Willard, Guinnane and Rosen (1996). ⁴² Cho and Fryzlewicz (2011).

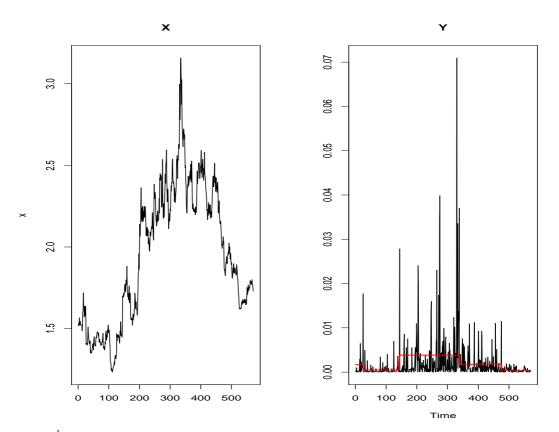
where X_t and Y_t are compared. In a simple example, suppose for a moment that X_1 and X_2 are two independent random variables satisfying $X_i = \mu + \sigma \varepsilon_i$ with independent and identically distributed ε_i from a standard normal distribution.

Then we have

$$\sigma^2 = var(X_i) = E(X_2 - X_1)^2/2$$
,

i.e. the unknown mean of X_i is cancelled out by taking the difference between X_i and σ^2 which can be estimated by $(X_2 - X_1)^2/2$.

Figure 3: Railways Loan Times Series: X_t (left) and Y_t (right)



Notes: ¹ Sovereign risk is defined here as the ratio of the yield of the Railways Loan and the British Consol. ² The solid bold line is the estimated local variance of $X_t(\hat{\sigma}_{t,T}^2)$.

In reducing the problem of detecting breakpoints in the variance of X_t to detecting those in the expectation of Y_t , the CUSUM-type breakpoint detection procedure from Cho & Fryzlewicz (2011) is applied to $Y_t.43$

The procedure was developed for detecting breakpoints in a multiplicative model of the following form

$$Y_t = \sigma_{t,T}^2 \cdot \epsilon_t^2, \ t=1, \dots, T, \tag{1}$$

where $\sigma_{t,T}^2$ is a piecewise constant sequence (which corresponds to the expectation of Y_t) and $\{\varepsilon_t\}_{t=1}^T$ are (possibly correlated) standard normal variables.

The first step of the procedure is to find the most likely location for a breakpoint. We locate such a point among $b \in \{1, ..., T-1\}$ as the one which maximises the following:

$$\boldsymbol{Y}_{1,T}^{b} = \left| \sqrt{\frac{T-b}{T \cdot b}} \sum_{t=1}^{b} Y_{t} - \sqrt{\frac{b}{T \cdot (T-b)}} \sum_{t=b+1}^{T} Y_{t} \right|$$
 (2)

$$= \sqrt{\frac{(T-b)\cdot \mathbf{b}}{\mathbf{T}}} \left| \frac{1}{b} \sum_{t=1}^{b} Y_t - \frac{1}{T-b} \sum_{t=b+1}^{T} Y_t \right|.$$

where $Y_{1,T}^b$ is interpreted as the difference between the local means of Y_t over the two segments $\{1, ..., b\}$ and $\{b+1, ..., T\}$, adjusted by a multiplicative factor of the form $\sqrt{\frac{(T-b)\cdot b}{T}}$. This factor is chosen so that, in the ideal case of Y_t being i.i.d. random variables, the variance of $Y_{1,T}^b$ remains constant over b. Similar CUSUM statistics have been adopted in the context of breakpoint detection, such as in Brodsky & Darkhovsky (1993), Venkatraman (1993) and Inclán & Tiao (1994), to name but three.44 However, one chief difference

_

⁴³ See Cho and Fryzlewicz (2011).

⁴⁴ Inclán and Tiao (1994); Brodsky and Darkhovsky (1993); Venkatraman (1993).

between the aforementioned and Cho & Fryzlewicz (2011) is that, in the latter $\{\epsilon_t\}_{t=1}^T$ can be autocorrelated.

Once it is found that $\hat{b} \in \{1, ..., T\}$ as where $Y_{1,T}^b$ is maximised, i.e.

$$\hat{b} = argmax_b Y_{1,T}^b$$

then $Y_{1,T}^{\hat{b}}$ can be used to test the null hypothesis of $\sigma_{t,T}^2$ being constant over $t \in \{1, ..., T\}$. In Cho & Fryzlewicz (2011), the test statistic and its critical value are designed in such a way that, if a breakpoint is present in a given interval, the null hypothesis is rejected with probability converging to 1. If the null hypothesis is rejected, the simultaneous locating and testing of breakpoints is repeated separately on the two segments to the left and right of \hat{b} , i.e. $\{Y_t\}_{t=1}^{\hat{b}}$ and $\{Y_t\}_{t=\hat{b}+1}^T$, in a recursive manner until no further breakpoints are detected.

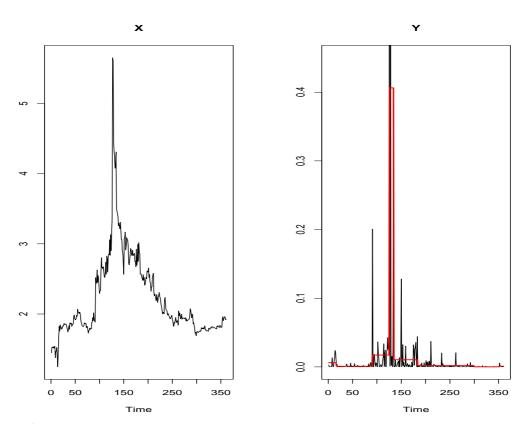
When breakpoint detection is complete, a post-processing procedure follows, so as to further equip the testing procedure with an extra step aimed at reducing the risk of overestimating the number of breakpoints. That is, at each breakpoint, the CUSUM test statistic of the same form as in (2) is re-calculated over the segment defined by its two adjacent breakpoints and compared with the test criterion again. It is shown in Cho & Fryzlewicz (2011) that the combined use of the CUSUM test and a post-processing step correctly detects both the total number and the locations of breakpoints under the multiplicative model (1) with probability approaching one.

When the procedure described above was applied to Y_t , it returned t=25 (28 March 1916), t=143 (26 March 1920), t=338 (7 February 1923) and t=475 (19 May 1924) as breakpoints, in the sense that they each represent the end point of a segment over which the variance of X_t was constant. The right hand panel of Figure 3 shows the local variance of X_t estimated as the local mean over each stationary segment $(\widehat{\sigma}_{t,T}^2)$.

4.2. Bonds Loan Time Series Analysis

The Bonds Loan time series for the period in question begins on 19th March 1917 and finishes on 27th April 1925 and provides only 361 observations out of approximately 2,540 data points, which again are not equally spaced. We applied the same approach to its analysis as to the Railways Loan time series. Figure 4 compares X_t and Y_t , and the estimated local variance of X_t (= $\widehat{\sigma}_{t,T}^2$) is represented by the bold solid line. The breakpoints obtained are presented in Table 5.

Figure 4: Bonds Loan Time Series: X_t (left) and Y_t (right)



Notes: ¹ Sovereign risk is defined here as the ratio of the yield of the Bonds Loan and the British Consol. ² The solid bold line is the estimated local variance of $X_t(\hat{\sigma}_{t,T}^2)$.

4.3. Refugee Loan Time Series Analysis

The Refugee Loan time series offers a complete dataset with 1,180 observations covering the period from 29th April 1925 until 31st December 1929. Due to its particular statistical features described below, the Refugee Loan dataset was analysed differently from the previous two time series.

Removing the regular spikes

A key feature of the Refugee Loan daily time series is its biannual spikes. Figure 5 which is a plot of the difference in the time series represented by $\{X_{t+1} - X_t\}_{t=1}^{T-1}$, captures graphically these biannual spikes which occur on the last day of each April and October that the London Stock Exchange was open. See also Table 3 where the spikes identified are presented.

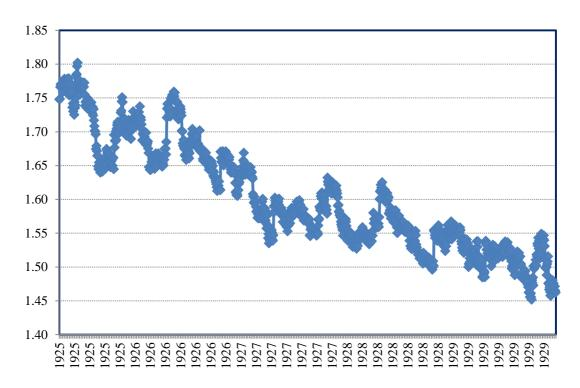
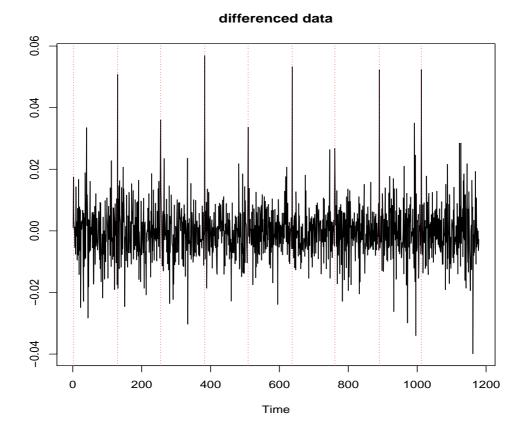


Figure 5: Refugees Loan Time Series

Refugees Loan Time Series: X_{t+1} - X_t



<u>Note</u>: The first figure presents the time series of the Railways Loan sovereign risk as a ratio. The second figure is the plot of X_{t+1} - X_t . The vertical dotted lines denote the spikes.

Table 3: Regularly Spaced Biannual Spikes in the Refugee Loan Time Series

	Events
30th April (Thursday), 1925	
30th October (Friday), 1925	Coupons and bonds
30th April (Friday), 1926	drawn by lot were honoured at
29th October (Friday), 1926	par following 1st May and
29th April (Friday), 1927	1st November each year.
31st October (Monday), 1927	
30th April (Monday), 1928	
31st October (Wednesday), 1928	
30th April (Tuesday), 1929	

<u>Note</u>: T=1141 which coincides with 31st October 1929, is not included as a spike since, unlike in previous years, no sharp upward movement is observed. The difference is explained by the turmoil that the Great Crash on the New York stock exchange created on the international financial markets. Nevertheless, it is important to note that even if t=1141 is included in the statistical analysis as a spike the outcome remains identical.

These biannual spikes in the Refugee Loan time series coincide with coupon payments and redemption of bonds drawn by lot. From 1st May and 1st November each year coupons were paid off at Hambros Bank in London, whilst at the same time bonds drawn by lot for redemption could be redeemed.45 Consequently, these biannual, regularly spaced spikes have been removed from the dataset before any further analysis is carried out.

Detecting breakpoints in the variance

After the spikes have been removed from the dataset of the Refugee Loan, the breakpoints in the variance of X_t are detected by applying the CUSUM-type testing procedure to $Y_t = (X_{t+1} - X_t)^2/2$. As a result, two breakpoints are returned at t=47 (6th July 1925) and t=1123 (7th October 1929). See Figure 6 and Table 5 below where these two breakpoints are presented.

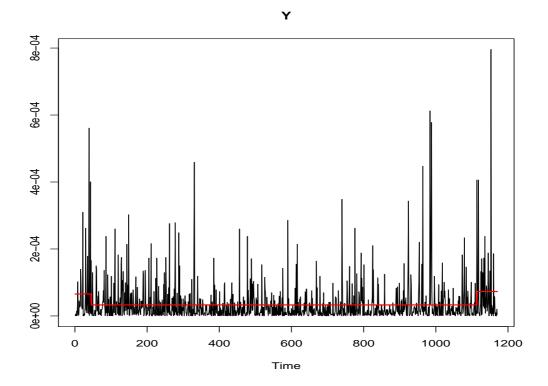
Subsequently, these breakpoints are used to estimate the local variance of $X_t(\sigma_{t,T}^2)$ as the local mean over each stationary segment $(\widehat{\sigma}_{t,T}^2)$. Finally, this estimate is used to compute the 'variance-stabilised' version of X_t ,

$$Z_t = \sum_{s=1}^t \frac{X_{s+1} - X_s}{\hat{\sigma}\left(\frac{s}{T}\right)}.$$
 (3)

_

⁴⁵ Draws of bonds of the Refugee Loan took place in Athens twice a year in March and September, commencing in September 1925. The numbers drawn were announced in the press including British newspapers, so that repayment could be make at par after 1st May and 1st November respectively each year.

Figure 6: Refugee Loan Time Series: $Y_t = (X_{t+1} - X_t)^2/2$

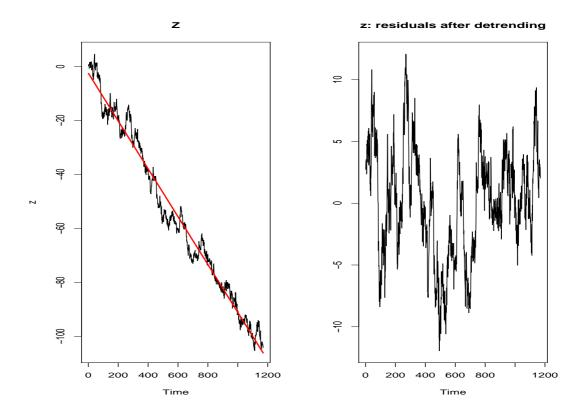


Note: 1 The solid bold line is the estimated local variance of $X_{t}(\widehat{\sigma}_{t,T}^{2})$.

Removing the linear trend from the data

As can be seen in the left-hand panel of Figure 7, there is a strong downward linear trend in Z_t as obtained in (3). Indeed, the outcome from performing simple linear regression over time shows that there is a significant linear trend in Z_t . See also Table 4. Therefore, the trend is removed from Z_t and the residuals after de-trending are denoted by z_t . See the right-hand panel of Figure 7.

Figure 7: Refugees Loan Time Series: Z_t obtained as in (3) (left) and z_t obtained after removing the linear trend from Z_t (right)



Note: 1 The linear trend is in a solid line.

Table 4: Refugees: simple linear regression fit of Z_t over time

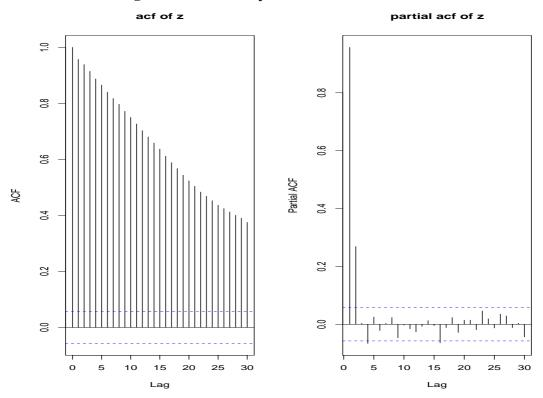
Coefficients	Estimate	Std. error	t value	P(> t)
Intercept	-2.8874441	0.2796638	-10.32	$< 2 \times 10^{-16}$
Time	-0.0971146	0.0004137	-234.72	$< 2 \times 10^{-16}$
Residual standard error: 4.78 on 1168 degrees of freedom				
Multiple <i>R</i> ² : 0.9792		Adjusted R ² : 0.9792		
F-statistic: 5.509×10^4 on 1 and 116		8 DF p-value: $< 2.2 \times 10^{-16}$		10 ⁻¹⁶

Fitting an AR(2) model to the residuals

In order to study the behaviour of z_t , its autocorrelation (acf) and partial autocorrelation (pacf) functions are plotted in Figure 8. The acf on the left-hand panel shows that z_t is strongly autocorrelated and the pacf on the right

hand panel shows that z_t may be well explained by an autoregressive (AR) process of order 2.

Figure 8: Refugees Loan Time Series: autocorrelation (left) and partial autocorrelation (right) functions of z_t



To confirm this observation, an AR(2) process was fitted to z_t ; the residuals comfortably passed the Ljung-Box test for lack of serial correlation. Therefore, we concluded that no further systematic pattern was present in the data.

To summarise, the Refugee Loan time series of sovereign risk has regular upward spikes which appear biannually, and once those spikes are removed, the remaining dataset provides two breakpoints in the variance, on 6th July 1925 and 7th October 1929 respectively. When the variance of the data is stabilised, there is a strong downward linear trend in the data, and once the linear trend is removed, the residuals can be modelled as an AR(2) process. Since the final residuals are well-explained by a stationary AR(2) process, it is implied that there are no further structural breakpoints to be detected from the Refugee Loan time series.

5. Breakpoints and Historical Events

Table 5 presents the breakpoints detected by the statistical analysis of the three Greek sovereign risk time series employed here. The second column of this table refers to the historical events that correlate in time with the breakpoints identified.

The two time series of sovereign risk analysed here, those relating to the Railways and Bonds loans respectively, which cover the period between 1914 and April 1925 as shown by Figures 1 and 2, present a consistent picture of the period in question in spite of some differences. The statistical analysis confirms this discrepancy in the behaviour of the two loans. This difference in the behaviour of the two loans could be a 'guide to the labyrinth' of Greek public debt whilst at the same time demonstrating the complexity of the markets. It is consistent with the efficient market hypothesis, in particular with the weaker form of this hypothesis. ⁴⁷

The discrepancy in the behaviour of the two loans could be explained by their different attributes, some of which are not always readily apparent. For example, the seniority sequence in the service of these two loans was dissimilar: the Railways Loan was under the direct control of the I.F.C. but the Bonds Loan, despite being secured by public revenues assigned to the Commission, was not placed under their direct control. Knowing the identity of the ultimate buyers and sellers of Greek government bonds on the London Stock Exchange would also shed light on why there is a discrepancy in the behaviour of the two time series.

_

⁴⁶ The Economist, 27th January, 1923.

⁴⁷ See Fama (1991).

Table 5: Correlation of Breakpoints to Historical Events, 1914-1929

Breakpoints	Historical Events
Railways Loan	
28th March (Tue)/10th April (Mon), 1916	See text.
26th March (Fri)/29th March (Mon), 1920	Asia Minor Campaign.
7th February (Wed)/9th February (Fri), 1923	See text.
19th May (Mon)/22nd May (Thu), 1924	Public Debt Developments.
Bonds Loan	
16th December (Tue), 1919/ 6th January (Tue), 1920	Asia Minor Campaign/Fiscal News.
15th November (Mon)/ 16th November (Tue), 1920	The General Election of 14th November (Gregorian), 1920
13th October (Fri)/	Immediate (political) aftermath
17th October (Tue), 1922	of the Asia Minor Debacle.
23rd January (Tue) /	See text.
12th February (Mon), 1923	200 (0.1.1)
6th December (Thu)/	Events Surrounding the General Election of
27th December (Thu), 1923	16th December 1923.
15th December (Mon)/	Flotation of the Refugee Loan in London.
16th December (Tue), 1924	Troution of the refugee Boan in Bondon.
25th March (Wed)/	See text.
26th March (Thu), 1925	See text.
Refugee Loan	Events following the coup d'état
6th (Monday)/7th July (Tuesday), 1925	of 25th June 1925.
7th (Monday)/8th October (Tuesday), 1929	See text.

Source: See text.

Both time series demonstrate that during the First World War Greek sovereign risk remained low. The Asia Minor campaign, acting perhaps as a proxy of fiscal performance, prompted a continuous increase in the risk premium of Greek government debt. By the end of the Asia Minor campaign, Greek sovereign risk had rocketed, reflecting the debacle and its aftermath in a striking fashion. In early 1923, as both loans' datasets show, risk premium started falling and the statistical analysis of the Refugee Loan country risk time series reveals a strong linear downward trend in this dataset. By the end of the period in question, Greek country risk had decreased considerably but still remained higher than it had been at the beginning of 1914.

The statistical analysis of the three daily time series examined here shows that investors acted upon news of fiscal performance and public debt developments. Political events and in particular unanticipated political changes also influenced bondholders' behaviour. By contrast, institutional innovations, such as the adoption of the Gold Exchange Standard and the establishment of a central bank *de novo*, did not produce any quantitative market response. Stabilisation and the concomitant institutional reforms, however, did become factored into the market price of Greek sovereign debt traded in London and consequently Greek sovereign risk reduced.

Statistical analysis indicates that the two organised interventions of the National Bank to manipulate market prices of Greek government bonds in London, as described in Table 2, did not produce any statistically significant market reaction that would indicate a change in the behaviour of market participants. As Table 5 shows, no breakpoints were detected during the period in which the National Bank attempted to improve the market price of Greek sovereign debt and thus to influence the terms for further borrowing by the Greek government on the London market. One of the two loans targeted by the market interventions of the National Bank in the autumn of 1924 was the Bonds Loan analysed here. It is, however, unlikely that the breakpoint detected in mid-December 1924 by statistical analysis of the Bonds Loan sovereign risk time series was triggered by market interventions. By then, not only had the terms of the Refugee Loan been determined, but the loan itself had already been issued.⁴⁸

In the text that follows, the breakpoints detected by statistical analysis are correlated with historical events that appear to have shaped investors' behaviour on the London Stock Exchange.

⁴⁸ The terms of the Refugee Loan were published on 4th December 1924, a fact that suggests that market interventions must have been terminated by that date. See *The Times*, 'Terms of Greek Loan', 4th December 1924. See also *The Times*, 'Greek Government 7% Refugee Loan', 8th December 1924.

5.1. Expectations and Reality: Political Rhetoric versus Market Forces

In 1916 deals in Greek government bonds on the London market were 'rare', 49 and did not 'reflect the unsettled condition of politics' in Greece. Prices of Greek government bonds were supported by purchases for the sinking fund and by wealthy Greeks, in particular by those connected with the shipping industry.⁵¹ The statistical analysis locates a breakpoint in the Railways Loan sovereign risk time series between late March and early April 1916. However, dealings on this loan were so sporadic throughout 1916 and at the same time both the political and financial conditions in Greece were so complex, that it is difficult to isolate the events that may have produced this breakpoint.

Jubilation at the victory in the Great War soon faded away. During the summer of 1919, the first doubts about the presence of Greek troops in Asia Minor were openly expressed particularly by France.⁵² In a report, prepared for the Overseas Trade Department in Britain on the economic situation in Greece that summer, reservations were expressed about the capacity of Greece to carry out her financial obligations even if taxation was increased. This report was never circulated, having provoked a strongly negative reaction from the Greek government.

The two time series under scrutiny here show that sovereign risk began to increase at the end of 1919 when there had 'been [a] considerable reduction in the quotations of Greek loans' on the London market.⁵³ The statistical analysis of the Bonds Loan risk premium dataset displays a breakpoint early in January 1920 when an uncomfortable 'discrepancy between revenue and expenditure' ⁵⁴ was disclosed, demonstrating a change in investors' perceptions of the fiscal health of the country in that month. The analysis of the country risk based on the daily dataset of the Railways Loan locates a breakpoint approximately three

⁴⁹ Greek Extracts, Financier, 21st February 1916; see Table 6 in the Appendix.

⁵⁰ Greek Extracts, Morning Post, 4th October 1916.

⁵¹ Greek Extracts, Morning Post, 4th October 1916.

⁵² History of the Greek Nation (1978, p. 152).

⁵³ Greek Extracts, Daily Telegraph, 1st January 1920.

⁵⁴ Greek Extracts, Daily Telegraph, 1st January 1920.

months later than the Bonds Loan, in late March 1920. Both these breakpoints indicate that investors considered it a possibility as early as spring 1920 that the Greek government would not be able to service its debt and at the same time pursue its territorial aspirations in Asia Minor.

The Bonds Loan time series of sovereign yield spreads then displays a second breakpoint in the middle of November 1920, which supports the conventional historiography. The timing of this breakpoint coincides with political developments in Greece described in Section 2, that the political historiography views as crucial to the course of history on the Asia Minor front and economic history literature sees as central in explaining the slide of the drachma.

Geopolitical changes in the area created 'uncertainty as to the measure in which the [Greek] national claims [would] be satisfied'. This uncertainty coupled with the economic and military capacity of Greece to sustain its presence in Asia Minor stimulated the sustained upward trend in Greek sovereign risk on the London Stock Exchange.

5.2. The Debacle

Figures 1 and 2 demonstrate graphically why Greek governments faced great difficulties, beyond the politics and embargoes referred to in the literature, in raising capital on the financial markets to finance the Asia Minor campaign. After 1919, Greek government bonds sustained their downward trend and consequently the risk premium on Greek government debt rocketed, reflecting the decreased credibility of the Greek government as a borrower on the London market. *The Economist* repeatedly reassured holders of Greek government bonds that, although the situation in Athens was critical both financially and politically, there was no reason to suppose that this would affect the servicing of public debt. Market signals were also encouraging to investors. In 1920

_

⁵⁵ The Economist, 25th October 1919.

⁵⁶ The Economist, 22nd October 1921, 4th March 1922 and 5th August 1922.

the I.F.C. paid bondholders of Greek loans issued before the 1893 default which were under its supervision, their full contractual interest rate for the first time since the introduction of the Law of Control.⁵⁷

The Asia Minor campaign ended disastrously for Greece in the late summer of 1922. The effect of this outcome, along with the political changes in the country that followed the military defeat, is illustrated dramatically in the sovereign yield spreads as expressed by the two time series employed here. The statistical analysis of the Bonds Loan time series detects a breakpoint in October 1922 during a period when 'Greek bonds remained out of favour' at the London Stock Exchange. This breakpoint reflects the precarious financial situation in Athens. A military convention signed at Mudania provided for the evacuation of the Greek population from Eastern Thrace. Approximately two hundred thousand people had to leave the area for Greece 'in a short space of time'. Sheltering and feeding' over a million refugees whilst sustaining the 'financial needs of the Treasury' were the most pressing problems that the Revolutionary Committee faced at the time.

Clearly developments on the Asia Minor front had a decisive influence on the value of the country's sovereign bonds traded in London. Political developments in the country and the determination that the Revolutionary Committee showed in handling domestic issues had a strong impact on investors' confidence in the creditworthiness of the Greek government on the London market. The value on the London market of the Bonds Loan, for example, fell to as low as 16 per cent of face value on 1st December 1922, demonstrating a dramatic decrease in public confidence in the Greek

⁵⁷ *Greek Extracts*, The Times, 16th March 1920; Financial News, 16th March 1920; S.E. Gazette, 18th March 1920; *The Times*, 23rd March 1920; *The Times*, 29th March 1920.

⁵⁸ *The Times*, 'Stock Exchange', 15th November 1922; the Bonds Loan was traded twice in October 1922 while in November of that year no dealings took place on this Greek Loan.

⁵⁹ The convention at Mudania was signed on 11th October 1922.

⁶⁰ The Times, 'A Million Refugees', 19th October, 1922.

⁶¹ The Economist, 21st October, 1922. See also The Times, 'Greece Growing Resigned: Refugee Problem', 7th October 1922; The Times, 'Big Refugee Plan Needed', 11th October 1922; The Times, 'A Million Refugees', 19th October 1922.

government.⁶² This market value of the Bonds Loan amounted to a sovereign risk of nearly 21 per cent, a country risk indicating a government approaching bankruptcy.⁶³

5.3. Credibility, Commitment and Institutions: Market Reception

Figures 1 and 2 clearly show that late in 1922 market actors believed that the Greek government was approaching default. By contrast, none of the Greek governments of the period, despite the difficulties they encountered in financing public expenditure, considered default an option. The humiliation of the military defeat in 1922, combined with the transaction costs and the embarrassment of the 1893 default that still loomed large in politicians' minds in Athens, as well as the belief that foreign aid would be forthcoming, led governments to opt for other, often controversial, measures to cover expenditure rather than ceasing to honour their interest-bearing obligations. Even the Revolutionary Committee 'though they had not flinched at taking the lives of six of Greece's most prominent citizens, astonished the world by the subsequent moderation ... of their rule' and did not behave differently.

Both time series of sovereign risk examined here present a breakpoint in early February 1923. These breakpoints and in particular that of the Railways Loan time series, since it is the first breakpoint of this dataset located after March 1920, denote the end of a long period marked by the events that led to the Asia Minor debacle. It is possible that these breakpoints in early February 1923 reflect developments on the diplomatic front. On 30th January 1923, a convention was signed in Lausanne between Greece and Turkey for the compulsory exchange of populations between the two countries. In addition,

⁶

⁶² For the dramatic events that had occurred in Athens three days before see Yanoulopoulos (1999, pp. 297-303); History of the Greek Nation (1978, pp. 255-9); Daphnes (1955, pp. 10-20); and Morgenthau (1929, pp. 105-6).

⁶³ The Railways Loan time series reached its highest point on 29th January 1923 indicating a yield spread of approximately ten per cent.

⁶⁴ The most controversial measure adopted was the Forced Loan of April 1922. The experiment was repeated in 1926.

⁶⁵ Morgenthau (1929, p.106).

the Greek government tried to improve its credibility by making positive statements in the London press about the fiscal position of the country at a time when it was searching for capital to finance the settlement of the refugees.⁶⁶

Analysis of the Bonds Loan distinguishes it again from the Railways Loan and presents a breakpoint in late December 1923 which reflects the political developments in Greece that led to the return, albeit temporarily, of Venizelos to the political arena.⁶⁷

After unsuccessful attempts to raise capital on the international markets for the rehabilitation of refugees, the Greek government turned to the League of Nations for assistance. The news that an external loan was to be granted to Greece under the auspices of the League, on behalf of the refugees, was first announced to the public early in May 1923.⁶⁸ It took a whole year, however, before in May 1924 it was finally confirmed that the Greek Refugee Loan would be floated in the following October or November. At the same time the Bank of England consented to despatch a second advance for the continuation of the settlement of the refugees until the flotation of the Loan.⁶⁹ The breakpoint that the analysis of the Railways Loan time series detects in May 1924, the last breakpoint that this series presents, coincides with these developments as they related to the flotation of the Refugee Loan. It also signifies the return of the country to the financial markets, for all that this return was under the supervision of the League of Nations.

In the end, the terms and conditions of this loan were finalised and announced early in December 1924. On 8th December subscription lists were opened in

⁶⁶ *The Times*, 'Refugees and the League', 3rd February 1923; Pepelasis Minoglou (1993, p. 70); Minoglou Pepelasi (1989, p. 339 and footnote 13 on p. 360).

⁶⁷ A general election took place in Greece on 16th December 1923. For the political developments that followed this general election see: *The Times*: 'The Greek General Election', 15th December 1923; 'Greek Elections', 18th December 1923; 'Greek Crisis', 19th December 1923; 'Greek Regent Sworn in', 22nd December 1923; 'Venizelos to go to Greece', 27th December 1923. See also Daphnes (1955, pp. 94-205).

The Economist, 'Greece', 16th June 1923.

⁶⁹ For the advances of the Bank of England see Pepelasis Minoglou (1993, pp. 76-82); Minoglou Pepelasi (1989, pp. 194-205).

London at 9:45 am but had to be 'closed at about one minute past ten' that same morning and 'hundreds of belated applications were excluded'. The actual result far outstripped the most optimistic expectations', as the Greek Refugee Loan was 21 times oversubscribed. The breakpoint located in the Bonds Loan sovereign risk time series in the middle of December 1924 correlates with the success of the flotation of the Refugee Loan on the London market as this encouraged 'buying of some of the older Greek loans'.

The euphoria created by the success of the Refugee Loan soon faded away. By March 1925, it was apparent that the proceeds of this loan would not be sufficient to complete the resettlement of the refugees.⁷⁴ In March 1925, the Bonds Loan time series presents the last breakpoint detected by statistical analysis. There is no obvious reason that would explain this change in the Bonds Loan time series other than that it was by then evident that the settlement of the refugees would be a more costly operation than had been anticipated.

The Refugee Loan sovereign risk time series employed to provide insight into the way that investors reacted to news from May 1925 until the end of 1929 shows that two statistically significant market responses resulted. A breakpoint is detected at the beginning of this period, early in July 1925 and a second one occurs nearly at the end of the period under scrutiny here, early in October 1929. See also Table 5. The breakpoint located early in July 1925 was produced by unexpected political events in Athens.⁷⁵ The news of a coup d'état on 25th June triggered 'a sharp decline' in the value of the Greek Refugee Loan on the London market.⁷⁶ By the time of the breakpoint a new government had

⁷⁰ Greek Extracts, Morning Post, 9th December 1924. The Times, 'Greek Loan Success' 9th December 1924.

⁷¹ The Times, 'Heavy Rush for Greek Loan', 9th December 1924.

⁷² Pepelasis Minoglou (1993, p. 89). The press at the time reported fifteen times and compared the Greek Refugee Loan with the German Dawes Loan which was covered thirteen times over.

⁷³ The Times, 'Stock Exchange', 10th December 1924.

⁷⁴ *Greek Extracts*: Financial News, 19th March 1925; Financial News, 24th March 1925.

⁷⁵ See Daphnes (1955, pp. 276-95).

⁷⁶ The Times, 'Fall in Greek Bonds', 26th June 1925.

been formed and the Minister of Finance had already announced both the economic policy and the aims of the new government.⁷⁷ The policy adopted by officials was to convince the financial markets that what had happened in Athens was 'a mere change of government'.⁷⁸

The final breakpoint located in the time series occurs early in October 1929 when uncertainty had already begun to loom over the world's stock exchanges. This breakpoint might reflect developments related to new borrowing by the Greek government, as described briefly in the last paragraph of this section.

The statistical analysis of the Refugee Loan time series does not reveal any breakpoints between July 1925 and the implementation of a League of Nations stabilisation plan in 1928. However, it is apparent as Figure 1 shows, that eventual stabilisation and the concomitant institutional reforms had already been factored into the market value of the bonds and consequently the creditworthiness of the Greek government improved on the London market. There are no breakpoints corresponding to events that the literature regards as playing a significant role in achieving monetary stability: that is to say the elections of November 1926, settlement of war debts with Great Britain, resorting to the League of Nations in 1927, and finally the flotation of the Stabilisation Loan in 1928. Crucially, there is no statistically significant change that coincides with the establishment of the central bank and *de jure* stabilisation of the drachma.

The central banking reforms and the adoption of the Gold Exchange Standard in Greece in 1928 would hardly have taken investors by surprise. 80 Both events

⁷⁷ See *Greek Extracts*: Financial News, 1st July 1925; Financial News, 6th July 1925. *The Times*, 'Greek Government Crisis Ended' and 'New Greek Government', 2nd July 1925.

⁷⁸ Greek Extracts, Financial News, 8th July 1925.

⁷⁹ Pepelasis overemphasises the role of the settlement of the War Debts with Britain in opening the way to stabilisation. See Pepelasis Minoglou (1993).

⁸⁰ Sussman and Yafeh (2000) argue that in contrast to innovations in Japan such as the establishment of the Bank of Japan in 1882, which failed to elicit an immediate market response, the adoption of the Gold Standard in 1897 did significantly reduce the perceived risk associated with Japanese bonds traded on the London Stock Exchange. They conclude that in sharp contrast to the Gold Standard, which was a well-understood economic rule, institutional changes were difficult to evaluate at the time

had been publicised in the press. In addition, there was generally a lengthy time span between the initial, possibly informal, announcement and the promulgation of the reforms. Statements about the Greek government's intention to stabilise the drachma appeared in the British press as early as July 1925⁸¹ and the matter was frequently in the news up to the de jure stabilisation. 82 The formal announcement and the timing of *de jure* stabilisation of the drachma close to its market value were therefore anticipated by market participants. The drachma had been *de facto* stabilised for a whole year before May 1928 and the monetary authorities as well as government officials involved, advocated at every opportunity legal stabilisation without 'revalorisation'.83

News about possible central banking reforms in Greece appeared in the British press on the same day that the Greek representatives in Geneva officially asked the Council to authorise a stabilisation loan for Greece. The *Financial News* of 15th June reported that, under the League's scheme, the National Bank of Greece 'would be transformed into an issue bank and would engage a foreign advisor'.84 Some of these central banking reforms would in any event have been anticipated by the markets, as they were an integral part of all the Leaguesponsored reconstruction schemes that had preceded the Greek stabilisation plan. Three weeks later, The Economist published a long article on the negotiations between Greek officials and the Financial Committee of the League. It was reported that a prerequisite for the flotation of a Leaguesponsored loan was that the Greek parliament authorise 'the gradual conversion

and therefore had no effect on the London market's perception of Japanese debt. The few reports in the press on these institutional changes in Japan did not help to win investors' confidence as credible signs of development or of the government's ability to repay its foreign debt. The swift reduction, however, in the risk premium at the time of the introduction of the Gold Standard in Japan, so vividly illustrated in Figure 1 of their article and detected by statistical analysis, could be attributed to the debt restructuring that took place to facilitate the financial and monetary reform endorsed by the Coinage Law of 1897.

⁸¹ Greek Extracts, Financial News, 6th July 1925. See also The Economist, 10th January 1925.

⁸² See Christodoulaki and Penzer (2004, Table 4, pp. 23-6).

⁸³ Greek Extracts: Financial Times, 31st January 1927; Financial News, 9th May 1927; Financial Times, 27th June 1927; Morning Post, 5th October 1927; Financial News, 23rd January 1928; Financial Times, 14th May 1928. The Economist, 14th May 1927.

⁸⁴ Greek Extracts, Financial News, 15th June 1927.

of the National Bank of Greece into a central bank of issue of modern type'. ⁸⁵ By that time, however, not only had the manner of central banking reform in Greece been agreed upon, but the statutes of the new bank of issue had been drafted. ⁸⁶ Discussions between the Greek side and the representatives of the League were difficult, as there was a fundamental disagreement over the way central banking reforms should be implemented in the country. ⁸⁷

The architects of reform at first withheld news of the establishment of the Bank of Greece and then manipulated the way in which the news was released. The first reference to the creation of a new central bank appeared in the Greek press as an option under consideration on 17th July, the day that the Ministers of Finance and Foreign Affairs returned to Athens.⁸⁸ The first public announcements by the Minister of Finance to the press stated clearly that two plans were being considered and that the government was thinking of either transforming 'the National Bank into a pure bank of issue by transferring all its other functions to another bank' or of forming 'a new independent bank of issue'. 89 By early August 1927, details of the sweeping reforms had been made public, as had the opposition of the leader of the Populist Party to the arrangements laid down by the Geneva Protocol. As a result, the Populist Party withdrew from the coalition government objecting to the establishment of a new, fully-fledged central bank. Political opposition did not endanger the reforms however. A reshuffled government brought the stabilisation plan to parliament, which in the absence of the Populist Party ratified it the following December. Previously, the Council of the League had approved the scheme in its September session.

⁸⁵ *The Economist*, 9th July, 1927. The League's requirement that the National Bank be re-organised to operate as a central bank of issue and maintain the stable value of the drachma was also acknowledged.

⁸⁶ See Bank of England Archive: OV9/190, 1: J.A.C. Osborne to Otto Niemeyer, 12th July 1927;

OV9/190, 93: Osborne to Strakosch, 14th July, 1927.

⁸⁷ For further details see Christodoulaki (2002, pp. 256-61).

⁸⁸ Venezis (1955, footnote 1, p. 44).

⁸⁹ Greek Extracts, Financial News, 22nd July 1927; Venezis (1955, p. 44).

The London press reported developments in Athens as they unfolded. A statistically significant market reaction might be expected, reflecting the announcement of the imminent establishment of the Bank of Greece. In fact, statistical analysis of the daily observations of the Refugee Loan shows that financial market actors' behaviour was not dramatically influenced by the news. Market prices of Greek government bonds, however, did respond to the information available. Bond prices drifted gradually upwards as news of institutional changes in Athens reached the market and consequently, as Figure 1 illustrates, the spread between the yield of the Refugee Loan and the British consol steadily declined.

The political authorities expected that institutional developments resulting in the establishment of a central bank and the adoption of the Gold Exchange Standard would facilitate an influx of foreign capital essential for economic growth. However, the impact of these institutional reforms, at least in the short term, on the cost and of course the volume of Greek borrowing 'should reflect external circumstances as well'. By May 1928 the Greek government had over-borrowed and the international economy was about to enter the most severe depression ever experienced. A few months after Greece adopted the Gold Exchange Standard, in December 1928, a loan for public works with a nominal value of four million pounds was issued on the London market, on similar terms to those of the Stabilisation Loan. Only one third of this loan was covered. A month later, in January 1929, the Greek government signed an agreement with Seligman & Co for a loan with a nominal value of up to 54 million dollars. The agreement provided for the flotation of a loan on terms similar to the Stabilisation Loan on the condition that the I.F.C. would assume

⁹⁰ Greek Extracts: Financial News, 18th July 1927; Financial News, 22nd July 1927; Financial Times, 4th August 1927; Financial Times, 13th August 1927; Financial Times, 3rd September 1927; The Times 14th September 1927; Financial News, 17th September 1927; The Times, 28th September 1927; Financial News, 3rd October 1927; Morning Post, 5th October 1927; The Times, 28th October 1927; and The Times, 26th November 1927. *The Economist*, 8th October 1927, 31st March 1928 and 26th May 1928.

⁹¹ Drazen and Masson (1994).

⁹² The nominal value of this loan in sterling was approximately eleven million, close to that of the Refugee Loan of 1924. This means that the Seligman Loan was potentially a bigger lending operation than the Stabilisation Loan.

responsibility for its service. Seligman would take responsibility for any part of the loan that remained uncovered. On 30th October 1929 the *Evening Standard* announced the cancellation of this loan. ⁹³ The official reason for the termination of this agreement was that the I.F.C. had refused to assume responsibility for the service of this loan. ⁹⁴ The timing of the termination of the agreement, however, is more revealing than the official announcement.

6. Conclusion

In this paper three daily time series of sovereign risk have been compiled using Greek government loans denominated in gold and traded on the London Stock Exchange, benchmarked against the British consol and analysed statistically. The aim has been to shed light on historical events, including political and institutional developments that shaped investors' expectations of the capacity of the Greek government to honour its debt obligations between the outbreak of the First World War and the advent of the Great Depression. Thus this work contributes to the literature that explores the way that historical events, including institutional changes, interact with capital markets to determine asset prices.

The daily time series of Greek sovereign risk analysed here demonstrate that during the Great War, country risk remained low. Subsequently, however, the value of Greek bonds traded on the London Stock Exchange decreased dramatically in response to developments in Asia Minor and consequently the risk premium soared. News relating to the military campaign in Asia Minor became a proxy for fiscal performance. In early 1923, the Greek default risk started falling slowly and by the end of the period in question it had dropped

⁹³ Greek Extracts, 30th October 1929.

⁹⁴ *Greek Extracts*: Morning Post, 2nd November 1929; Financial News, 25th November 1929. On the refusal of the I.F.C. see *Greek Extracts*: The Times, 30th August 1929; *The Economist*, 19th October 1929. See also Stefanides (1930, pp. 257-8).

considerably reflecting the improvement in the creditworthiness of the Greek government on the London market.

It is a genuine challenge, using advanced statistical analysis, to attempt to understand what caused changes in investors' behaviour during such a complex historical period. The sovereign risk time series, analysed statistically here, clearly show that investors acted upon news of fiscal performance and public debt developments. Political events and in particular political changes that had not been anticipated also influenced the behaviour of investors' in Greek government debt.

Institutional innovations such as *de jure* adoption of the Gold Exchange Standard and the establishment of a central bank *de novo* did not produce any quantitative market reaction. Formal announcements on institutional changes such as the adoption of the Gold Exchange Standard and the establishment of a central bank were unlikely to contain new information. These reforms generally take a long time to be promulgated and need to be ratified by parliament. Market actors observed and evaluated every step taken towards stabilisation carefully. As a result, stabilisation and the concomitant institutional reforms were gradually factored into the market price of Greek sovereign debt traded in London. The credibility of the Greek government on the London market improved and consequently the cost of capital was lowered.

Appendix

Table 6. Total Number of Trading Days per Loan on the London Stock Exchange, 1914-1925

	Railways Loan	Bonds Loan
1914¹	25	3
1915	23	0
1916	14	0
1917	36	6
1918	19	3
1919	34	7
1920	79	77
1921	65	11
1922	62	25
1923	92	56
1924	108	122
1925 ²	39	54
Total:	596	364

Notes: ¹ Number of observations from 1st January 1914 until 30th July 1914. Between 30th July and 31st December 1914 the London Stock Exchange remained closed. ² Number of observations from 1st January 1925 until 29th April 1925.

Source: See text.

References

- Aggelopoulos, A. (1937). *The Public Debt of Greece*. Athens: Zacharopoulos. (In Greek.)
- Andreades, A. (1939). *Works*. Athens: Faculty of Law, University of Athens. (In Greek.)
- Banerjee, A., Lumsdaine, R. L. and Stock, J. H. (1992). Recursive and sequential tests of the unit root and trend break hypothesis: theory and international evidence. *Journal of Business and Economic Statistics* 10, 271-287.
- Bochotis, T. (1999). Domestic Policy. In *History of Greece in the Twentieth Century: The Beginning*, 1900-1922, Vol. A2 (Ed, Hatziiossif, C.). Athens: Bibliorama, 106-147. (In Greek.)
- Brodsky, B. E. and Darkhovsky, B. S. (1993). *Nonparametric Methods in Change-point Problems*. Springer.
- Brown Jr, W. O. and Burdekin, R. (2002). German Debt Traded in London During the Second World War: A British Perspective on Hitler. *Economica* 69, 655-669.
- Brown Jr, W. O. and Burdekin, R. C. K. (2000). Turning Points in the U.S. Civil War: A British Perspective. *Journal of Economic History* 60, 216-231.
- Burdekin, R. C. K. (2006). Bondholders gains from the annexation of Texas and implications of the US bailout. *Explorations in Economic History* 43, 646-666.
- Cho, H. and Fryzlewicz, P. (2011). Multiscale and multilevel technique for consistent segmentation of nonstationary time series. *Statistica Sinica* (forthcoming).
- Christodoulaki, O. (2002). Banking Reform and the Establishment of the Bank of Greece. In *History of Greece in the 20th Century: The Interwar Period*, 1922-1940, Vol. B1 (Ed, Hadziiossif, C.). Athens: Bibliorama, 250-267. (In Greek.)
- Christodoulaki, O. and Penzer, J. (2004). News from London: Greek Government Bonds on the London Stock Exchange, 1914-1929. *Department of Economic History, LSE* Working Paper 86/04, Available on-line at http://www.lse.ac.uk/collections/economicHistory/pdf/WP8604.pdf.
- Corporation of Foreign Bondholders (1926). Fifty Third Annual Report of the Council of the Corporation of Foreign Bondholders for the Year 1926. London: Council House.

- Daphnes, G. (1955). *Greece between the two wars, 1923-1940.* Athens: Ikaros. (In Greek.)
- Drazen, A. and Masson, P. (1994). Credibility of Policies versus Credibility of Policymakers. *Quarterly Journal of Economics* 109, 735-754.
- Fama, E. F. (1991). Efficient Capital Markets: II. *Journal of Finance* 46, 1575-1617.
- Frey, B. S. and Kucher, M. (2000a). History as Reflected in Capital Markets: The Case of World War II. *Journal of Economic History* 60, 468-496.
- Frey, B. S. and Kucher, M. (2000b). World War II as reflected on capital markets. *Economic Letters* 69, 187-191.
- Frey, B. S. and Waldenstrom, D. (2004). Markets Work in War: World War II Reflected in the Zurich and Stockholm Bond Markets. *Financial History Review* 11, 51-67.
- Grossman, R. S. and Imai, M. (2009). Japan's return to gold: Turning points in the value of the yen during the 1920s. *Explorations in Economic History* 46, 314-323.
- Hadziiossif, C. (2002). The Refugee Impact, Constants and Changes in the Greek Economy. In *History of Greece in the 20th Century: The Interwar Period*, 1922-1940, Vol. B1 (Ed, Hadziiossif, C.). Athens: Bibliorama, 8-57. (In Greek.)
- History of the Greek Nation: Modern Greece, 1913-1941 (1978). Athens: Ekdotiki Athinon. (In Greek.)
- Inclán, C. and Tiao, G. C. (1994). Use of cumulative sums of squares for retrospective detection of changes of variance. *Journal of the American Statistical Association* 89, 913-923.
- *The Investor's Monthly Manual* (September 1924). London: Investor's Monthly Manual Office.
- The Investor's Monthly Manual (January 1928). London: Investor's Monthly Manual Office.
- Kostis, K. in colaboration with G. Kostelenos (2003). *A History of the National Bank of Greece*, 1914-1940. Athens: National Bank of Greece. (In Greek.)
- Lazaretou, S. (2005). The drachma, foreign creditors, and the international monetary system: tales of a currency during the 19th and the early 20th centuries. *Explorations in Economic History* 42, 202-236.
- League of Nations (1945). The League of Nations Reconstruction Schemes in the Inter-War Period. Geneva: League of Nations.
- Margaritis, G. (1999). The Wars. In *History of Greece in the Twentieth Century: The Beginning*, 1900-1922, Vol. A2 (Ed, Hatziiossif, C.). Athens: Bibliorama, 148-187. (In Greek.)

- Mauro, P., Sussman, N. and Yafeh, Y. (2002). Emerging Market Spreads: Then Versus Now. *Quarterly Journal of Economics*, 695-733.
- Mauro, P., Sussman, N. and Yafeh, Y. (2006). *Emerging markets and financial globalization: sovereign bond spreads in 1870-1913 and today*. Oxford, New York: Oxford University Press.
- Mazower, M. (1991). *Greece and the Inter-War Economic Crisis*. Oxford: Clarendon Press.
- Mears, E. G. (1929). *Greece Today: The Aftermath of the Refugee Impact.* Stanford University, California: Stanford University Press.
- Minoglou Pepelasi, I. (1989). The Negotiations of the Refugee Loan of 1924. In *Eleftherios Venizelos: Society, Economy, and Politics in his Era* (Eds, Veremis, T. and Goulimi, G.). Athens: Gnosi, 331-336. (In Greek.)
- Moody, J. (1926). Moody's Manual of Investments and Security Rating Service; Foreign and American Government Securities. New York: Moody's Investors Service.
- Morgenthau, H. (1929). *I was Sent to Athens*. Garden City, New York: Doubleday, Doran & Company, Inc.
- Oosterlinck, K. (2003). The Bond Market and the Legitimacy of Vichy France. *Explorations in Economic History* 40, 326-344.
- Pantelakis, N. (1988). *Allied Credits: the State and the National Bank, 1917-1928.* Athens: Cultural Centre of the National Bank of Greece. (In Greek.)
- Pentzopoulos, D. (1962). *The Balkan Exchange of Minorities and its Impact upon Greece*. Paris, the Hague: Mouton & Co.
- Pepelasis Minoglou, I. (1993). The Greek State and the International Financial Community, 1922-1932: Demystifying the Foreign Factor. In *Department of Economic History*. London: London School of Economics.
- Stefanides, D. (1930). The Inflow of Foreign Capital and its Political and Economic Consequences. Thessaloniki. (In Greek.)
- The Stock Exchange Official Intelligence (1916). London.
- The Stock Exchange Official Intelligence (1928). London.
- *The Stock Exchange Year-Book* (1928). London.
- Sussman, N. and Yafeh, Y. (2000). Institutions, Reforms and Country Risk: Lessons from Japanese Government Debt in the Meiji Era. *Journal of Economic History* 60, 442-467.
- United Kingdom, House of Commons (1898). Greek Law of Control. *Despatch from Her Majesty's Minister at Athens* Greece.
- Venezis, E. (1955). *Chronicle of the Bank of Greece*. Athens: Hellenic Printing Company. (In Greek.)

- Venkatraman, E. S. (1993). Consistency results in multiple change-point problems. Ph.D.: Stanford University.
- Waldenstrom, D. and Frey, B. S. (2008). Did Nordic countries recognize the gathering storm of World War II? Evidence from the bond markets. *Explorations in Economic History* 45, 107-126.
- Weidenmier, M. (2000). The Market for Confederate Cotton Bonds. *Explorations in Economic History* 37, 76-97.
- Weidenmier, M. (2002). Turning Points in the U.S. Civil War: Views from the Grayback Market. *Southern Economic Journal* 68, 875-890.
- Wells, J. and Wills, D. (2000). Revolution, Restoration, and Debt Repudiation: The Jacobite Threat to England's Institutions and Economic Growth. *Journal of Economic History* 60, 418-441.
- Willard, K. L., Guinnane, T. W. and Rosen, H. S. (1996). Turning Points in the Civil War: Views from the Greenback Market. *AER* 86, 1001-1018.
- Wynne, W. H. (1951). *State Insolvency and Foreign Bondholders*. New Haven: Yale University Press.
- Yanoulopoulos, Y. (1999a). Foreign Policy. In *History of Greece in the Twentieth Century: The Beginning, 1900-1922*, Vol. A2 (Ed, Hatziiossif, C.). Athens: Bibliorama, 106-147. (In Greek.)
- Yanoulopoulos, Y. (1999b). Foreign Policy and 'National Issues' from the Defeat of 1897 until the Asia Minor Debacle. Athens: Bibliorama.}

Archival Sources

- Alexandros Diomides Archive, Greek Literary and History Archive, File 11, Athens.
- Emmanuel Tsouderos Archive, Bank of Greece, File 22, Athens.
- Historical Archives of the National Bank of Greece, XIX: Foreign Exchange, File 35, Document 15, Athens.
- Bank of England Archive, OV9/190, London.
- Council of the Corporation of Foreign Bondholders. *Greek Extracts*. Vol. 6th, 27th October 1904-25th September 1916, Guildhall Library, City of London, London.
- ——. *Greek Extracts*. Vol. 7th, 25th September 1916-31st October 1931, Guildhall Library, City of London, London.

The Economist, 1914-1929

The London Times, 1914-1929

The Stock Exchange Daily Official List. Guildhall Library, London, 1925-1929

Other Papers in this Series

- 49 Monastiriotis, Vassilis and Psycharis, Yiannis, Without purpose and strategy? A spatio-functional analysis of the regional allocation of public investment in Greece, August 2011
- SPECIAL ISSUE edited by Vassilis Monastiriotis, The Greek crisis in focus:

 Austerity, Recession and paths to Recovery, July 2011
- **48** Kaplanoglou, Georgia and Rapanos, Vassilis T, The Greek Fiscal Crisis and the Role of Fiscal Governance, June 2011
- **47 Skouras, Spyros and Christodoulakis, Nicos,** <u>Electoral Misgovernance</u> <u>Cycles: Evidence from wildfires and tax evasion in Greece and elsewhere,</u> May 2011
- **Pagoulatos, George and Zahariadis, Nikolaos,** Politics, Labor, Regulation, and Performance: Lessons from the Privatization of OTE, April 2011
- **Lyrintzis, Christos,** <u>Greek Politics in the Era of Economic Crisis: Reassessing Causes and Effects, March 2011</u>
- **Monastiriotis, Vassilis** and **Jordaan, Jacob A.,** <u>Regional Distribution and Spatial Impact of FDI in Greece: evidence from firm-level data, February 2011</u>
- **Apergis, Nicholas,** <u>Characteristics of inflation in Greece: mean spillover effects among CPI components</u>, January 2011
- **Kazamias, George,** From Pragmatism to Idealism to Failure: Britain in the Cyprus crisis of 1974, December 2010
- **Dimas, Christos,** <u>Privatization in the name of 'Europe'. Analyzing the telecoms privatization in Greece from a 'discursive institutionalist' perspective, November 2010</u>
- 40 Katsikas, Elias and Panagiotidis, Theodore, <u>Student Status and Academic Performance</u>: an approach of the quality determinants of university studies in <u>Greece</u>, October 2010
- 39 Karagiannis, Stelios, Panagopoulos, Yannis, and Vlamis, Prodromos, Symmetric or Asymmetric Interest Rate Adjustments? Evidence from Greece, Bulgaria and Slovenia, September 2010
- **Pelagidis, Theodore,** The Greek Paradox of Falling Competitiveness and Weak Institutions in a High GDP Growth Rate Context (1995-2008), August 2010
- **Vraniali, Efi, Rethinking Public Financial Management and Budgeting in** Greece: time to reboot?, July 2010
- 36 Lyberaki, Antigone, The Record of Gender Policies in Greece 1980-2010: legal form and economic substance, June 2010
- 35 Markova, Eugenia, Effects of Migration on Sending Countries: lessons from Bulgaria, May 2010
- **Tinios, Platon,** <u>Vacillations around a Pension Reform Trajectory: time for a change?</u>, April 2010

- **Bozhilova, Diana,** When Foreign Direct Investment is Good for Development: Bulgaria's accession, industrial restructuring and regional FDI, March 2010
- **32 Karamessini, Maria,** <u>Transition Strategies and Labour Market Integration of Greek University Graduates</u>, February 2010
- 31 Matsaganis, Manos and Flevotomou, Maria, <u>Distributional implications of tax</u> evasion in Greece, January 2010
- 30 Hugh-Jones, David, Katsanidou, Alexia and Riener, Gerhard, Political Discrimination in the Aftermath of Violence: the case of the Greek riots, December 2009
- 29 Monastiriotis, Vassilis and Petrakos, George Local sustainable development and spatial cohesion in the post-transition Balkans: policy issues and some theory, November 2009
- **Monastiriotis, Vassilis** and **Antoniades, Andreas** Reform That! Greece's failing reform technology: beyond 'vested interests' and 'political exchange' October 2009
- 27 Chryssochoou, Dimitris, <u>Making Citizenship Education Work: European and Greek perspectives</u>, September 2009
- **26** Christopoulou, Rebekka and Kosma, Theodora, Skills and Wage Inequality in Greece: Evidence from Matched Employer-Employee Data, 1995-2002, May 2009
- 25 Papadimitriou, Dimitris and Gateva, Eli, Between Enlargement-led Europeanisation and Balkan Exceptionalism: an appraisal of Bulgaria's and Romania's entry into the European Union, April 2009
- **Bozhilova, Diana,** <u>EU Energy Policy and Regional Co-operation in South-East Europe: managing energy security through diversification of supply?</u>, March 2009
- **Lazarou, Elena,** Mass Media and the Europeanization of Greek-Turkish Relations: discourse transformation in the Greek press 1997-2003, February 2009
- 22 Christodoulakis, Nikos, Ten Years of EMU: convergence, divergence and new policy priorities, January 2009
- **21 Boussiakou, Iris** <u>Religious Freedom and Minority Rights in Greece: the case of the Muslim minority in western Thrace, December 2008</u>
- **20 Lyberaki, Antigone** "Deae ex Machina": migrant women, care work and women's employment in Greece, November 2008

Online papers from the Hellenic Observatory

All papers in the series are freely available for download at http://www2.lse.ac.uk/europeanInstitute/research/hellenicObservatory/pubs/GreeSE.aspx

Papers from past series published by the Hellenic Observatory are available at http://www.lse.ac.uk/collections/hellenicObservatory/pubs/DP_oldseries.htm