

h(x)

Welcome to the Department of Mathematics

MSc Applicable Mathematics Handbook

2023/24

lse.ac.uk/mathematics





# Contents Department of Mathematics

- 2 Welcome from the Head of Department
- 3 Key Staff >
- 5 About the Department N
- 7 Studying and Academic Support 

  Number 1985
- 10 Programme Structure **10**
- 12 Course Selection and Timetables
- 14 Assessment N
- 17 Assessment Criteria 🔊
- 19 Feedback 🔽
- 21 Useful Links 💆
- 22 Personal and Professional Development
- 24 Jargon Buster 💆
- 26 Useful Information
- 27 Key Information **>**
- 65 LSE Campus 💆



# Welcome from the Head of Department

Welcome to the Department of Mathematics at LSE.

By joining one of our degree programmes, you become a member of a vibrant intellectual community, comprising excellent students (BSc, MSc and PhD), world-leading faculty, experienced professional services staff, and high-achieving alumni. By taking advantage of the rich and diverse learning environment at LSE, you can further develop your talents and advance your knowledge.

The Department's teaching and research are shaped to a large extent by its position within LSE, a world-leading social sciences institution engaging with the whole world. Within this environment we view teaching and research as complementary activities, each enhancing the other, and we want to be excellent in both. On top of that, we want to offer a supportive and friendly environment in which everybody can fulfil their potential. Throughout the year we organise activities aimed at making sure you get to know your fellow students and other members of the LSE community. We really hope you will engage with those activities and tell us if there are others you like to see organised.

During more than two years from 2020 to 2022, the pandemic has forced us to teach and look after our students online, which was a challenging period for students and staff alike. But we learned that it can be convenient and still relatively personal to be in touch by zoom. Luckily, since autumn 2022 things went largely back to normal, and since then most of our teaching and support activities have been back on campus.

In this handbook you will find a wealth of information about your degree programme, your studies, the support the Department and LSE offer, and much more. **Our website** provides further and up-to-date information, including news and events, and a section for current students in the Department.

Finally, if at any point during your time with us you feel that there is something I should be aware of regarding your experience in the Department of Mathematics or at LSE (good or bad), do not hesitate to contact me, by email, in person, or on Zoom. I wish you an excellent start at LSE, and I am sure your studies here will be a most enriching and stimulating time.



Professor Bernhard von Stengel
Head of Department
b.von-stengel@lse.ac.uk

# Key Staff



**Professor Jozef Skokan** is the Programme Director for this degree. After your individual Academic Mentor, he is your main contact for academic queries.

j.skokan@lse.ac.uk



Rebecca Batey is the MSc Programmes Manager for all MSc programmes in the Department. She is your main contact for any administrative queries.

R.Batey@lse.ac.uk



**Professor Bernhard von Stengel** is the Head of the Department. He is responsible for all academic activities, students, staff and programmes offered by the Department.

b.von-stengel@lse.ac.uk

#### Other Professional Services Staff you may need to know are:

Kate Barker – Department Manager

Jasna Begić – Teaching Support Officer

Joe Faulkner – Communications, EDI and Student Experience Officer

#### **Academic Faculty**

Please check the departmental website for a full list of academic staff, contact details and their research interests, see links below:

**Ise.ac.uk/mathematics/people** (Academic Faculty)

**Ise.ac.uk/mathematics/current-students/office-hours** (Academic Faculty Office Hours)

#### **Academic Staff interests:**

Ise.ac.uk/Mathematics/Research/Discrete-Mathematics-and-Algorithms

Ise.ac.uk/Mathematics/Research/Financial-Mathematics-and-Control-Theory

lse.ac.uk/Mathematics/Research/Game-Theory

lse.ac.uk/Mathematics/Research/Operations-Research

# About the Department

The LSE Department of Mathematics is internationally recognised for its teaching and research. Located within a world-class social science institution, the Department aims to be a leading centre for mathematics in the social sciences. The Department's growth trajectory reflects the increasing impact that mathematical theory and mathematical techniques are having on subjects such as economics and finance, and on many other areas of the social sciences. The Department offers seven degree programmes across various levels: undergraduate; postgraduate; and MPhil/PhD.

## **Department Office**

The Department's main office can be found on the 4th floor of Columbia House in COL.4.01. The team is available to assist with general enquiries as well as student support, submission of course work and other non-academic queries. You can also find members of Professional Services Staff in COL.3.03.

During a normal term time, the office would be open between:

10am - 12 noon and 2-4pm.

#### Postal address:

Department of Mathematics, COL.4.01 The London School of Economics and Political Science Houghton Street London WC2A 2AE

Email: maths.info@lse.ac.uk



#### **Email**

The School will use your LSE email address to communicate with you so you should check it regularly. You can access this off campus using **Webmail**. If on campus, the email program Microsoft Outlook is available on all student PCs on the LSE network.

### Social Media, Blog and Student Hub

- You can follow the Department of Mathematics' Twitter account here: <a href="mailto:@LSEMaths">@LSEMaths</a>. You can also follow our <a href="LinkedIn page">LinkedIn page</a> and connect with our alumni community, and watch videos on our <a href="YouTube channel">YouTube channel</a>.
- The Department runs a research blog: blogs.lse.ac.uk/maths/
- We are also on the **Student Hub** app! Our main departmental page can be found here: **studenthub.lse.ac.uk/channel/56**





# Studying and Academic Support

#### **Your Academic Mentor**

At the start of term all students will be assigned an Academic Mentor. Your Academic Mentor will:

- Provide you with academic guidance and feedback on your progress and performance
- Discuss any academic problems you may be experiencing
- Provide pastoral support on non-academic issues and refer you, as necessary, to sources of support within the School
- Meet with you regularly and maintain regular contact with you outside of meetings
- Likely be one of the people that will write reference letters for you in future, so it is important that they get to know you well.

During your first few weeks, you must contact your Mentor to discuss and agree your choice of courses. After this initial meeting, you should arrange other meetings with your Mentor at least once or twice in each term. They will contact you to set up these meetings, unless you wish to discuss something more urgently.

Mentors will be able to discuss with and advise you on a range of academic and pastoral issues. These can include: academic progress; course choices; deferral; exams; and personal circumstances. Academic Mentors are also one of the first faculty points of contact if you are facing difficulties with your studies. Academic Mentors will treat all information you give them with the appropriate level of confidentiality, although sometimes it may be necessary for your Mentor to discuss information with other relevant members of staff. To find out more about the Academic Mentor role, see here.

Note that your Academic Mentor is not responsible for assisting you with administrative problems. If something is wrong with your registration, timetable, etc, you should contact the **Student Services Centre** or **Rebecca Batey**.

#### **Programme Director**

The Programme Director for the MSc in Applicable Mathematics for this year is **Professor Jozef Skokan**.

The Programme Director is in overall charge of the tutorial system for your degree, and is also responsible for monitoring the progress of students. They approve outside options, as well as any special arrangement requests.

In most cases you should consult your Academic Mentor before seeing the Programme Director. If you have difficulties communicating with your Academic Mentor, you can contact the Programme Director to discuss the situation further. In exceptional circumstances, where you feel the Programme Director is unable to help, you are welcome to instead consult the Head of Department.

## **Equity, Diversity and Inclusion**

The School's commitment to equity, diversity and inclusion is one of its strategic priorities and one of the core principles set out in the School's Ethics Code. Find out more about our Equality Officer in the Department of Mathematics here: **lse.ac.uk/Mathematics/Equality/EDI-Home** 

#### **Lectures and Seminars**

Mathematics courses taught by the Department are taught by means of lectures and seminars/classes. For each course there are usually two lectures per week during the two main teaching terms (most half-unit courses run for one term/11 weeks of teaching). For each course, you will also be assigned to a seminar once a week, which normally start in week two of the term and attendance is compulsory. Teaching arrangements on courses run by other departments may be different, so check the **course guide** for more information.



## **Postgraduate Study Room**

During a normal term, you will have access to the Department of Mathematics study room for MSc students. This room is **COL.2.12** (on the 2nd floor of Columbia House) and is available 7am – 12 midnight on weekdays, and 8am – 10pm on weekends. You will need your ID card for access to the building and to the room.

#### **Graduation Ceremonies**

The Graduation Ceremony for MSc Applicable Mathematics students takes place in December, with the ceremony held on campus in the Peacock Theatre. The Student Services Centre emails invitations, which include details of the ticket booking process, are emailed to students five to six months before the ceremonies are scheduled to take place. The ceremony itself usually lasts 60-80 minutes and is immediately followed by an on-campus drinks reception with the Department.

For more information, including the dates of future ceremonies and details of the School's overseas ceremonies, please see: **lse.ac.uk/ceremonies** 





# Programme Structure

For the full year programme, you must take papers/courses to the value of **4.0** units. The unit value of courses is in brackets next to the course, and please also note any \* next to certain courses.

Daman	0	October Titale		
Paper	Course	Course Title		
1	One of the following:			
	MA407	Algorithms and Computation (0.5)		
	MA421	Topics in Algorithms (0.5)		
2,3&4	Three of the following:			
	MA402*	Mathematical Game Theory (0.5)		
	MA408	Topics in Discrete Mathematics (0.5)		
	MA409	Continuous Time Optimisation (0.5)		
	MA411	Probability and Measure (0.5)		
	MA421	Topics in Algorithms (if not taken under Paper 1) (0.5)		
	MA427	Mathematical Optimisation (0.5)		
	MA428	Combinatorial Optimisation (0.5)		
	MA429	Algorithmic Techniques in Machine Learning (0.5)		
	MA433	Mathematics of Networks		
	MA435	Machine Learning in Financial Mathematics (0.5)		
5 & 6	Courses to the value of 1.0 units:			
	EC484**	Econometric Analysis (1.0)		
	EC487**	Advanced Microeconomics (1.0)		
	FM402	Financial Risk Analysis (0.5)		
	FM429	Asset Markets (0.5)		
	FM441	Derivatives (0.5)		
	FM442	Quantitative Methods for Finance and Risk Analysis (0.5)		
	MG409	Auctions and Game Theory (0.5)		
	ST409	Stochastic Processes (0.5)		
	ST422	Time Series (0.5)		
	ST455	Reinforcement Learning (0.5)		
	ST456	Deep Learning (0.5)		
	****	Another half-unit from Papers 2-4 above, or any other paper with the approval of the Programme Director and Course Convenor.		
		This cannot include MA415, MA416, MA417 or MA424.		
7	MA498	Dissertation in Mathematics (1.0)		

<sup>\*</sup> not available if you have already studied MA300/301 or have studied this subject as undergraduate level

<sup>\*\*</sup> only available to those who took pre-sessional course EC451

# Timetable Outline

The table below indicates which term(s) relevant courses will fall under during this academic year. Details about provisional timetables can be found on the School's website Ise.ac.uk/timetables

Autumn Term	Winter Term		
Pa	aper 1		
MA407: Algorithms and Computation	MA421: Topics in Algorithms		
Papers 2-4			
MA402: Mathematical Game Theory	MA409: Continuous Time Optimisation		
MA408: Topics in Discrete Mathematics	MA421: Topics in Algorithms		
MA411: Probability and Measure	MA427: Mathematical Optimisation		
MA433: Mathematics of Networks	MA428: Combinatorial Optimisation		
	MA429: Algorithmic Techniques in		
	Machine Learning		
	MA435: Machine Learning in Financial		
	Mathematics		
Рар	ers 5-6		
EC484: Econ	ometric Analysis		
EC487: Advance	ed Microeconomics		
FM402: Financial Risk Analysis	FM441: Derivatives		
FM429: Asset Markets	MG409: Auctions and Game Theory		
<b>FM442:</b> Quantitative Methods for Finance and Risk Analysis	ST455: Reinforcement Learning		
ST409: Stochastic Processes	ST456: Deep Learning		
ST422: Time Series			
Pa	aper 7		
MA498: Disserta	ation in Mathematics		



# Course Selection and Timetables

### When to select your courses

Course selection will open for browsing on Monday 18 September at 10am and will be open for course selection on Thursday 21 September at 10am. Course slections need to be made by Friday 6 October at 5pm. You will be able to make changes to Winter Term half-unit courses early in Winter Term. For more information, please check the **course selection webpages**. Note that courses you have taken in Autumn Term cannot be dropped in Winter Term.

## How to select your courses

Visit **Finding Courses** to access the tools and information to help you decide which courses you want to take this academic year. The LSE Course Finder tool can help you choose which courses to take within your programme regulations, and is usually available from late August. Course Finder allows you to browse available courses by unit value, keyword, department and assessment type. You may also wish to look at course content on Moodle and check the teaching timetable to detect potential clashes. Some departments have controlled access or capped courses which means that places are limited. Make sure that you identify a few back-up courses in case your first choices are not available.

The <u>LSE calendar</u> is the place to check for programme regulations, detailing which courses you are permitted to take. You will need to select your courses on <u>LSE For You</u> once the system opens. Guidance on how to do this can be found on <u>here</u>. Providing your selected courses are ready in Moodle, you should be automatically enrolled on their Moodle pages a few hours after selecting your courses on LSE For You. **You must select compulsory courses for your programme in addition to your optional ones**.

Should you have questions about a particular course the most efficient strategy is to put them to the Course Convenor. If you have any queries about the programme itself or need advice on the course selection process you can contact the MSc Programmes Manager, Rebecca Batey, on **r.batey@lse.ac.uk** 

#### **Winter Term Course Selection**

Course selection will re-open at the start of Winter Term. You are able to change your Winter Term courses during the first two weeks of Winter Term provided the newly chosen half unit courses are not oversubscribed. Late course changes are not permitted in Winter Term once course selection has closed. We strongly advise that you do not change more than one half unit course during this period.

### Seminar sign up

Where a course is taught in more than one seminar group or in larger lecture groups, students are also required to enrol in seminar groups for the course. This is done through the **Seminar Sign Up facility** on **LSE For You**.

### **Auditing courses**

Some LSE courses allow students to 'audit'. This is an informal arrangement where you can join the lectures but do not take the assessments. These courses do not appear in your course selections or timetable and will not appear on your transcript. Some students choose to audit courses to expand their knowledge in other areas. If you would like to audit a course you should first check that your timetable will allow you to join the lectures. If so, contact the relevant Course Convener and ask permission to audit their course.

## **Getting help**

For queries about the course selection process, you can contact the Student Services Centre (SSC) via **their enquiry form**. The SSC can help if you are experiencing issues with the **LSE For You** system. If you are not able to access LSE For You, you can contact **Tech Support**.

If you have a question about Moodle, please contact eden.digital@lse.ac.uk

For advice around which courses to take and how your programme fits together please contact your Academic Mentor or **Rebecca Batey**.



## Assessment

This section is about the various forms of assessment you might encounter during your studies.

- Formative assessment takes place on all courses, but does not count towards your final results. In mathematics courses, this will usually take the form of exercises.
   The purpose of formative assessment is to provide you with an opportunity for feedback on your work. All courses include some kind of formative assessment and you will be given full information about the required piece(s) of work by the course convener.
- Summative assessment can take several different formats, and does count towards your final results. Most MSc courses are primarily assessed by an unseen written exam in the Spring Term, or a project or a piece of coursework. A half unit course (0.5) is usually assessed by a two-hour exam and a full unit course (1.0) by a three-hour exam.

Please note in order to be considered for a degree, a student **must have attempted and completed all components of summative assessment** as outlined in the Taught Masters regulations.

#### **Exams**

Most of the courses you will take as part of your degree will be in mathematics. Other Departments have their own traditions and arrangements for assessment, and students are directed to the appropriate Departments to find more about these.

Mathematics courses at LSE are assessed primarily by written, unseen, closed-book exams, although some courses include assessed projects or coursework. The Department of Mathematics has general guidelines on assessment criteria, which provides broad descriptions of the meaning of marks awarded on our exams. You can read the MSc Applicable Mathematics regulations **here**.

Also informative is the national **QAA Subject Benchmark Statement for Mathematics, Statistics and Operational Research**. Whilst primarily aimed at undergraduate courses, much of what they say will also apply at graduate level.

Most exams take place during the Spring Term (May/June). There is also a January exam period which takes place just before the start of WT You can check this information via the MSc Course Guides. The exam timetables are published ahead of the exam periods, either late Autumn or Winter Term.

To help you prepare effectively for your exams you should make yourself fully aware of the format and syllabus to be covered in the exam. Past papers can be accessed via the Library web pages (access restricted to LSE network only).

### **Marking Criteria**

There are specific assessment criteria for larger pieces of assessed coursework. Smaller pieces of assessed coursework are likely to resemble homework exercises in style and nature. One purpose of the marking and grading of these earlier in the course is to inform students about what is expected from them in assessed coursework, as well as exams

Coursework will be assessed on accuracy and understanding of the material. It is LSE Policy that students should be given some feedback on assessed coursework. This will often form "collective feedback", ie, indications of common errors and parts of questions that were answered particularly well or badly. The exact format of such feedback is at the discretion of the course convenor.

#### **Assessed Coursework**

In some courses, you will be set one or more pieces of coursework, a project or assignments as part of the summative assessment of that course. The lecturer responsible for the course will tell you the nature of any assessed coursework at the beginning of the course. They will also mention roughly when the coursework will be set, and the due date for coursework submission.

Assessed coursework is marked according to the same procedures as the summative exams in Spring Term. It usually involves a second Examiner as well as the Department's External Examiner and the marking of coursework is done anonymously.

**Do not write your name or Student ID Number** (eg, 202012345) on any piece of assessed coursework you are submitting – only your **5 digit Examination Candidate Number** (eg, 12345) which can be found on LFY. The Departmental Office will have a record of candidate numbers and names to ensure that a proper record is kept of the submission of coursework.

Please note, students who do not submit their summative coursework will be considered not to have completed the degree as set out in the **General Academic Regulations here**.


## **Revise and Submit Policy**

In the event a student fails a summative component and it is retaken, they will be required to revise and resubmit that work, or required to submit alternative work on which they will be assessed, depending on what is most appropriate.

# Penalties for Late Submission of Coursework and Plagiarism

The School has a clear and strict policy on the late submission of any assessed coursework that counts towards your final degree marks. This information is laid out in the **General Academic Regulations for Taught Masters Degrees**.

Penalties for the Late Submission of Summative Coursework If you do not submit a piece of summative assessment by the set deadline (or extended deadline as appropriate), a late penalty may apply. For assessments of longer than three weeks, five marks (out of 100) will be deducted for coursework submitted within 24 hours of the deadline and a further five marks will be deducted for each subsequent 24-hour period (calendar days, not just working days) until the coursework is submitted. Late penalties may vary depending on the type of assessment (e.g. 24 hour or one week take home assessments), full information on the range of penalties is available <a href="here">here</a>. After five working days, coursework will only be accepted with the permission of the Chair of the Sub-Board of Examiner.





# Assessment Criteria

The Department has the following general guidelines on assessment criteria, which provide broad descriptions of the meaning of marks awarded on our exams.

Mark (%)	<b>Grade Descriptor</b>	Characteristics
1-9 <b>Bad Fail</b>		Nothing presented or completely incorrect information or answers contain nothing at all of relevance
		No evidence of understanding
		No competence in core basic techniques of the subject.
10-19	Bad Fail	Very little information or information that is almost entirely incorrect or irrelevant
		Very little evidence of understanding
		Very little competence in core basic techniques of the subject.
20-29	Fail	Little evidence of understanding
		Very limited competence in core basic techniques of the subject.
30-39 <b>Fail</b>		<ul> <li>Some understanding evident, but no ability to grapple with anything other than a limited range of very routine questions</li> </ul>
		Limited competence in core basic techniques of the subject or competence only in a small part of the material.
40-49	Fail	A demonstration of a basic understanding of and competence in the subject
		Some knowledge of, and application of, relevant methods and techniques
		A basic range of information and knowledge deployed, with some areas of inaccuracy.

Mark (%)	<b>Grade Descriptor</b>	Characteristics
50-59	Pass	A sound understanding of the subject
		Knowledge of, and some application of, relevant methods and techniques
		A stand, and largely accurate, range of information and knowledge deployed
		May demonstrate ability to grapple with standard problems, but limited capacity to solve more unusual or demanding questions involving application of significant understanding of the subject.
60-69	Merit	A clear understanding of the subject
		Competent application of relevant methods and techniques
		Wide and accurate range of information and knowledge deployed
		Some capacity to solve more unusual or demanding questions involving application of significant understanding of the subject.
70-79	Distinction	A thorough understanding of the subject
		Deft application of relevant methods and techniques
		Extensive range and consistent accuracy of information and knowledge
		A significant capacity to solve more unusual or demanding questions, involving application of thorough understanding of the subject and its methods.
80-89	Distinction	A deep understanding of the subject
		Mastery of relevant methods and techniques
		Highly extensive range and consistent accuracy of information and knowledge
		An impressive ability to solve more unusual or demanding questions involving application of deep understanding of the subject and its methods.
90-100	Distinction	A comprehensive and deep understanding of the subject
		Mastery of relevant methods and techniques and an ability to deploy them with flair
		Very extensive range and consistent accuracy of information and knowledge
		An outstanding ability to solve unusual and demanding questions involving application of deep and comprehensive understanding of the subject and its methods.



## Feedback

Lecturers, class teachers and academic mentors hold regular office hours and are on hand to answer queries throughout the term and provide feedback. They also provide specific written feedback on LSE for You (LFY). Submitting all your homework for marking is also an excellent way of ensuring you get regular feedback.

#### What is feedback?

- It is part of learning, providing your with ideas and information about how to make improvements
- It is a dialogue between you and all those other people you come across in your learning, who help you develop and understand ideas.
- It is a joint responsibility: you need to be an active player, not a passive recipient!

## How can feedback help you?

- It helps you improve the assignment you are working on
- It gives you useful pointers for subsequent work
- It helps you understand the criteria that will be used to assess you in exams and coursework, where the grade counts towards your degree result
- It is an opportunity to reflect and plan what actions you need to make next
- It motivates you to reach your potential.

## How is feedback provided?

You will get feedback on all sorts of work:

- Problem sets
- Mock exams, "exam type" assignments and tests
- Your contributions to class discussions
- · Your participation in Moodle discussion fora
- Questions you raise in lectures or online
- Class presentations
- Course essays
- Group projects
- Your work overall throughout the term.

#### Feedback comes in many different forms:

- · Written comments on work you've handed in
- Direct oral feedback from your class teacher
- Group feedback from your lecturer
- Information feedback from discussion with fellow students and teachers
- Online feedback (Moodle, email, LFY, etc.).

## Feedback comes from a variety of sources

- · Your class teachers and lecturers
- Your Academic Mentor
- Fellow students on your courses/programme
- Fellow students in your hall/housing/neighbourhood.

## **Useful Links**

The following links contain information that you will find particularly useful, as well as being course-specific:

#### **MSc Applicable Mathematics Programme Regulations:**

lse.ac.uk/resources/calendar2023-2024/programmeRegulations/taughtMasters/2023/MScApplicableMathematics.htm#footNotesCoursesHavePrerequisites

# Local Rules for the MSc Applicable Mathematics Programme:

lse.ac.uk/resources/calendar/LocalRules/MA/MA-MScApplicableMaths.htm

#### **Department of Mathematics Website:**

Ise.ac.uk/Mathematics

#### **Moodle page for MSc Mathematics Students**

moodle.lse.ac.uk/course/view.php?id=2417

#### Support and FAQ's

Ise.ac.uk/Mathematics/Current-Students/Support-and-FAQs



# Personal and Professional Development

There are many ways in which LSE supports the personal development and wellbeing of students both on and off campus.

In terms of events, there are lectures and group-based workshops across the year on topics such as stress management, overcoming perfectionism and coping with personal difficulties. You can find more information on the links below:

info.lse.ac.uk/current-students/student-wellbeing

info.lse.ac.uk/current-students/lse-life

info.lse.ac.uk/staff/divisions/Academic-Mentoring-Portal/Information-for-Students

#### **Women in Mathematics Seminar Series**

The Department of Mathematics recognises that women historically have been and still are an under-represented group in Mathematics. To learn and discuss why this is the case and what can be done about it, we regularly organise Women in Mathematics Seminars. For these seminars we invite speakers to talk about their background, experiences, and sometimes research, related to the position of women studying or working in mathematics. All members of the Department (students and staff), whatever their gender, are encouraged to attend these seminars. Announcements are made via email and on **our website**.

#### **Academic Awards and Prizes**

The Department of Mathematics likes to celebrate the achievements of its students, both academic achievements and community focused. The following prizes are available to be won by MSc Applicable Mathematics students during their time at LSE.

#### Haya Freedman Prize

This prize is awarded annually for the best dissertation produced by a student on the MSc Applicable Mathematics programme, and consists of a monetary prize and a book chosen by the Department. The prize is awarded in memory of Dr. Haya Freedman who was a member of the Department for many years and sadly passed away in 2005.

More information on Dr Haya Freedman and previous prizewinners can be found here: **lse.ac.uk/Mathematics/Current-Students/Prizes/Haya-Freedman-Prize** 

#### **John Ying Wah Gibson Prize Fund**

The fund is named in memory of John Ying Wah Gibson, a BSc Mathematics and Economics graduate from 2009, who passed away whilst running the Singapore Marathon in December 2016. John is remembered as a dedicated student who made excellent contributions to his cohort, in particular in offering support to his fellow students. The fund compromises two awards, the **John Ying Wah Gibson Citizenship Prize** and the **John Ying Wah Gibson Voluntary Work Award**, which students can apply for or nominate other students for. These prizes are open to all Mathematics student taking undergraduate and postgraduate programmes.

More information can be found here: <a href="Ise.ac.uk/Mathematics/Current-Students/">Ise.ac.uk/Mathematics/Current-Students/</a></a>
<a href="Prizes/John-Ying-Wah-Gibson-Prize">Prizes/John-Ying-Wah-Gibson-Prize</a>





# Jargon Buster

#### **Autumn Term**

Otherwise known as Autumn Term, first semester or Fall Term, this is the first part of the academic year starting in September and finishing in December. You may see it written like this, or as "AT" on some of your course documents.

#### **Winter Term**

Winter Term is the second semester and falls after the Christmas Break and the New Year. This usually lasts until the Easter Break, and after it is Spring Term. You may see it written as "**WT**" on some of your course documents.

#### **Spring Term**

Spring term is the third semester and falls after Spring Break. You may see this written as "ST" on some of your cousre documents.

#### **The School**

This may seem obvious, but if someone says "the School" this is referring to LSE as a whole institution. They may also call it the university or just say LSE. All other names will refer to departments or divisions, which all form part of the wider School.

#### **President and Vice Chancellor**

Our interim President and Vice Chancellor is Professor Eric Neumayer. In September 2020 he was appointed as Vice President and Pro-Vice Chancellor (Planning and Resources). On 15 January 2024, Larry Kramer will succeed Professor Neumayer as the next President and Vice Chancellor of our School.

#### **Programmes and Courses**


At LSE, the term "programme" refers to your degree (eg, MSc Applicable Mathematics), whereas "courses" refer to the modules you take (eg, MA407: Algorithms and Computation).

#### **Capped and Controlled Courses**

Many graduate courses are designated as "controlled access" due to limited places and/or prerequisites that are required in order to study the course. Find out more **here**.

#### **The Calendar**

This is a resource used by everyone for regulations relating to a programme, course and other aspects of their study. You would find the "Course Guide" for a course, or your regulations for your programme here: **!se.ac.uk/resources/calendar/** 



# **Useful Information**

## **Location of Departments**

Economics	Sir Arthur Lewis	020 7955 7542/6426	Econ.Hub@lse.ac.uk
	Building, 32 Lincoln's Inn Fields – 1 <sup>st</sup> Floor		
Finance	Marshall Building – 7 <sup>th</sup> Floor	020 7955 7736	finance@lse.ac.uk
Language	20 Kingsway -	020 7955 6713	languages@lse.ac.uk
Centre	Ground Floor		
Mathematics	Columbia House – 4 <sup>th</sup> Floor	020 7655 7732	Maths.Info@lse.ac.uk
Statistics	Columbia House – 6 <sup>th</sup> Floor	020 7107 5416	statistics@lse.ac.uk

## **Important Contacts**

Accommodation Office	accommodation@lse.ac.uk	
Careers Office	careers@lse.ac.uk	
Crime Reporting/Campus Security	020 7955 6200	
Fees Office	020 7955 7765	
Financial Support Office	financial-support@lse.ac.uk	
IT Information and Help Desk	020 7107 5000/tech.support@lse.ac.uk	
Library Enquiries	library.enquiries@lse.ac.uk	
London Nightline (6pm - 8am)	020 7631 0101	
LSE LIFE	lselife@lse.ac.uk	
LSESU Advice Centre	su.advice@lse.ac.uk	
Student Wellbeing Service	020 7955 7567/020 7852 3627	
Student Services Centre	Iseportal.force.com/studentservices/s/	
	enquiry-form	
St Philips Medical Centre	020 7611 5131	

See also: Ise.ac.uk/people/search-people



# **Key Information**

Term Dates and LSE Closures	<ul><li>Academic</li></ul>	Year 2023/24	7
-----------------------------	----------------------------	--------------	---

Student Services Centre

Student Voice V

Quality Assurance

Study and Career Support Services

Equity, Diversity and Inclusion (EDI)

Your Wellbeing and Health

Exams and Assessments

Results and Classification

Fees and Finance

Codes and Charters

Systems and Online Resources

LSE Campus **S** 

At LSE, you don't just get to study our changing world, you can see it and experience it. With history being made every day, why would you want to be anywhere else?

#### **Term Dates and LSE Closures**

#### Academic Year 2023/24

#### **Autumn term**

Monday 25 September – Friday 8 December 2023

Reading Week: Monday 30 October – Friday 3 November 2023

#### Winter break

Monday 11 December 2023 - Friday 12 January 2024

**January Exams:** Monday 8 – Friday 12 January 2024

#### Winter term

Monday 15 January - Thursday 28 March 2024

Reading Week: Monday 19 February – Friday 23 February 2024

#### Spring break

Friday 29 March – Friday 26 April 2024

#### Spring term

Monday 29 April – Friday 14 June 2024

Spring Exams: Monday 6 May - Friday 14 June 2024

#### LSE will be closed during the following periods\*:

#### **Winter Closure**

Thursday 21 December 2023 - Tuesday 2 January 2024

#### **Spring Closure**

Friday 29 March – Thursday 4 April 2024

May Bank Holiday: Monday 6 May 2024

Spring Bank Holiday: Monday 27 May 2024

Summer Bank Holiday: Monday 26 August 2024

<sup>\*</sup>Some buildings will remain open or operate reduced hours during public holiday and School closure days. Full details will be communicated in advance.

#### **Student Services Centre**

The Student Services Centre (SSC) is located on the ground floor of the Old Building. Advice and information is available on services including:

- Support for new arrivals
- Student status documentation
- Course selection
- Immigration advice
- LSE ID cards
- TfL 18+ Student Oyster Photocards
- · Exams and assessment
- Results and degree certificates
- Graduation

We are also a good point of contact to find out more about the support services available at LSE and we host specialist drop-in sessions. Visit **lse.ac.uk/ssc** for the latest information about our services, opening times and drop-in sessions.

#### Online pre-enrolment and campus enrolment

The majority of new students will be required to undertake a two-stage process: online pre-enrolment and campus enrolment. You will receive email notification when it is time to complete the pre-enrolment process for your programme. Campus enrolment takes place in-person and is where we will check your official documents and you will be issued with your LSE Card. It is very important that you attend campus enrolment and with the **correct original documents**. Usually, you can re-enrol for subsequent years of study online, but sometimes we may need to see you in person again.

For more information, visit Ise.ac.uk/enrolment

#### Student status documentation

During your time at LSE you may need official documentation to prove that you are studying with us. A Certificate of Enrolment provides proof that you are enrolled as a current student at LSE to organisations such as council tax offices, embassies and banks. For more information about what a Certificate of Enrolment shows visit **lse.ac.uk/studentletters** 

You can order a self-service Certificate of Enrolment which will be delivered immediately to your LSE email address as a PDF. If the standard letter is not sufficient, you can request a bespoke Certificate of Enrolment to be produced by the Student Services Centre. We will do our best to provide the information required, but this cannot be guaranteed. Please bear in mind that during peak periods bespoke letters may take longer to produce. For more information about both types of Certificates of Enrolment and how to order, please visit Ise.ac.uk/studentletters

The Student Services Centre (SSC) also offers a range of other documents including Certificates of Course Selection and intermediate transcripts. For more information about the types of documents available, how to request letters, and to access our enquiry form, please visit **Ise.ac.uk/studentletters** 

#### **Your LSE Card**

Your LSE card provides access to buildings and acts as your library card. It is important that you keep it safe and never share it with anybody else. If your LSE card is lost, stolen or damaged visit **lse.ac.uk/studentidcards** to find out how to get a replacement.

#### **Student Advice and Engagement**

The SSC has a dedicated Student Advice and Engagement Team that can provide advice on academic (particularly non-progression, interruption, withdrawal, regulations and exams), and immigration matters.

If you are not sure who to contact about a query or question, then the Advice and Engagement Team will be happy to help. You can contact the team via the enquiry form at **lse.ac.uk/studentadvice** 



#### **Immigration Advice**

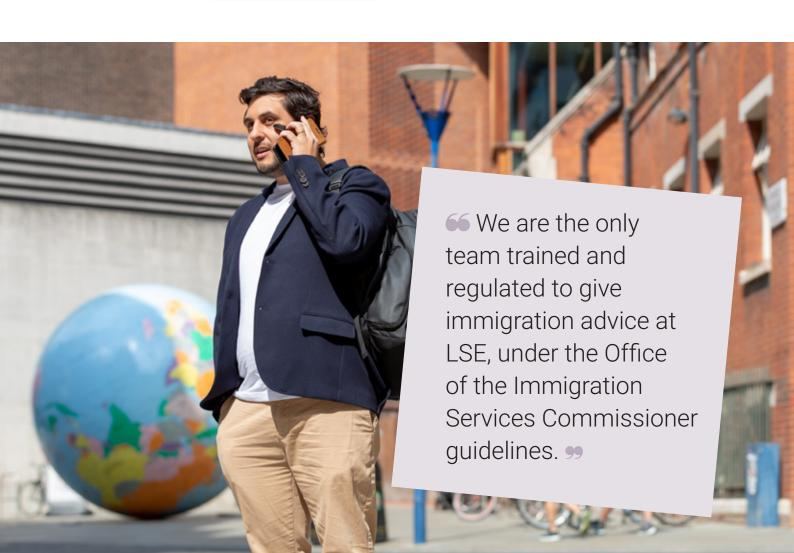
The Advice and Engagement Team are the only team able to provide detailed immigration advice on UK visas for international and EU/EEA students at LSE. You can find a lot of detail on their web pages, which are updated each time the rules change. The best way to contact the team is to use the visa advice query form or to attend one of their drop-in sessions, or log-in to their dedicated visa advice live chat.

#### What do I do if...

The SSC have developed a series of answers to common "What if..." questions. These cover a broad range of topics including, what to do if you're unwell during an exam; become pregnant; change your name; or want to change degree programme. You can find these questions and answers at **lse.ac.uk/what-if** 

#### Interruption

In certain circumstances you can take a year-long break in your studies (which we call an interruption) with approval from your academic department and the School. You are usually required to return at the start of either Autumn term or Winter term the following year as appropriate. Spring term interruptions are not possible. For more information visit **lse.ac.uk/interruptions** 



#### **Programme transfer**

You can request to transfer from your current programme to another programme at the same level according to the School's regulations. There are usually restrictions or conditions on transferring programmes, and sometimes transfers are not possible.

All transfer requests need the approval of the new academic department you wish to transfer into before being authorised by the School. For more information visit **lse.ac.uk/programmetransfers** 

#### Change of mode of study


If you are studying a master's programme, and you need to change from full-time to part-time study due to your circumstances, you will need to seek approval from your academic department.

Changing from full-time to part-time study is generally acceptable up until the end of Winter term Course Selection, as long as your selected courses can be amended according to programme regulations and in line with the teaching that you have already taken. Your fees will also be amended.

Changing from part-time to full-time may not always be possible, especially if you need a visa to study at LSE, and requests will be considered on a case by-case basis.

It is not normally possible to study an undergraduate programme on a part-time basis. For more information visit **lse.ac.uk/changemode** 





#### **Withdrawal**

Withdrawing means that you are leaving your programme permanently.

Before withdrawing you should consult with your Academic Mentor, and you may want to consider requesting an interruption instead, so that you have some time to consider your options. For more information visit **Ise.ac.uk/withdrawal** 

#### Regulations

You should familiarise yourself with the LSE regulations, policies and procedures that cover many aspects of student life. Some of the regulations explain the organisation and conduct of your academic study. These include information about the structure of your programme, assessment requirements, how your final degree is calculated and what to do if you experience problems during your studies.

Visit **Ise.ac.uk/calendar** for more information on:

- Appeals Regulations
- General Academic Regulations
- LSE Calendar
- Assessment offences including plagiarism
- Regulations for first degrees
- Regulations for taught master's degrees.

You can find a full A-Z listing of all of LSE's policies and procedures online at **lse.ac.uk/policies** 

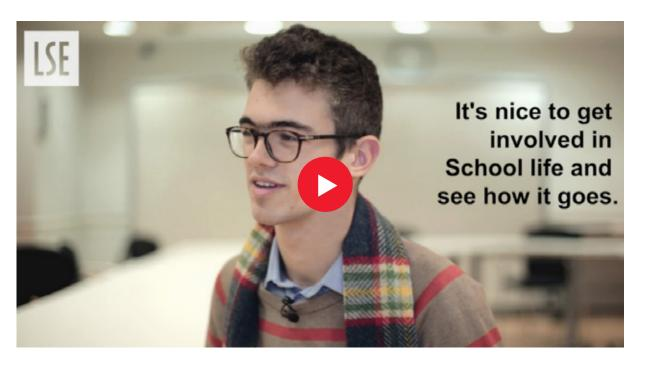
#### **Student Voice**

#### **Student-Staff Liaison Committees**

Student-Staff Liaison Committees (SSLCs) are one of the most important bodies in the School. They are a forum for students to discuss their experiences, both in and outside of the classroom, with LSE staff. SSLCs are a shared, collaborative endeavour between departments, the Students' Union, central School Services, and, most importantly, students themselves.


SSLCs are your chance to engage with LSE and enact positive change for the benefit of yourself, your peers, and even future cohorts. Volunteer to represent your peers and take a leading role in the student body.

At the start of the year, you will be asked by your department if you would like to represent your programme on the SSLC as a Student Academic Representative.



Hear from current students about their experience of getting involved in SSLCs and the Peer Support scheme.

More information, including access to minutes from SSLCs across the School, and other ways you can use your voice, can be found on the **student voice webpages**.



#### **Student Q&As with LSE Leadership**

The LSE President and Vice Chancellor hosts student Q&As with members of the School Management Committee, where you can discuss your experience as a student with LSE leadership.

The Q&As are an opportunity for students from across the School to hear from the President and Vice Chancellor in person and give you the chance to ask questions, raise suggestions and voice any concerns. Look out for details of where and when the Q&As will be happening.

# **Student Partnership**

## **Change Makers**

Change Makers is an opportunity for you to instigate positive changes at LSE through independent research.

You are invited to propose a research project (independently, as a pair or as a group) about an aspect of student experience at LSE. This can be on a topic you identify, or one that's been proposed by staff.

Approximately 25 proposals will be selected to receive 80 hours of funding, full academic supervision, and the opportunity to present your findings and recommendations directly to LSE leaders.


Applications to become a Change Maker will open in Autumn term 2023 and you can find out more at **Ise.ac.uk/changemakers** 

#### **Student Education Panel**

The Student Education Panel is an opportunity for you to enhance education at LSE and gain insight into how the university works.

50 Student Education Panellists meet twice per term to consider a specific education-related topic, question or proposal. Drawing on their own experiences and ideas, they work in partnership with LSE and LSESU leaders to co-create a better educational experience for everyone. In recognition of their contributions, and to enable a wide range of students to participate, panellists receive a voucher for every meeting they participate in.

Applications to become a panellist will open in Autumn term 2023 and you can find out more at **Ise.ac.uk/studenteducationpanel** 



# **Quality Assurance**

## **Quality assurance**

LSE's approach to assuring the quality of our teaching is set out in the Strategy for Managing Academic Standards and Quality. As an awarding body LSE must be in a position to assure the standards of its degrees. At the same time, we believe that the design of quality assurance should respect different departmental cultures and academic histories. The strategy sets out broad principles and processes for assuring academic standards and for enhancing the quality of educational provision.

The overall framework includes devolved quality assurance arrangements for academic departments, with responsibility for the oversight and modification of existing provision resting with Departmental Teaching Committees.

The Teaching Quality Assurance and Review Office (TQARO) supports the activities of the Education Committee and several of its sub-committees, with further details available in the "Committees" section of the website at <a href="Ise.ac.uk/tqaro">Ise.ac.uk/tqaro</a>. TQARO also curates and publishes information about the School's academic offering, including programme regulations, course guides, and academic regulations in the School's <a href="Calendar">Calendar</a>. Queries relating to devolved quality assurance responsibilities, the work of Education Committee or the process for the consideration of proposals for new courses and programmes of study should be sent to <a href="mailto:ard.capis@lse.ac.uk">ard.capis@lse.ac.uk</a>

## **Student surveys**

In both Autumn term and Winter term TQARO conducts course-level surveys to assess students' opinions of teaching.

Course survey scores are made available to course convenors, teachers, Heads and Deputy Heads of Departments, Department Managers, the Director of the Eden Centre, the Vice President and Pro-Vice Chancellors for Education and Faculty Development. In addition to producing reports for individual teachers TQARO produces aggregated quantitative data for departments and School-wide bodies. Further information can be found online in the "Surveys" section of the website at Ise.ac.uk/tqaro

TQARO also conducts annual programme-level surveys of undergraduate and taught master's programmes and supports LSE's participation in the National Student Survey in coordination with the Communications Division and academic departments.

Queries relating to the delivery of teaching surveys at course- or programme-level should be sent to **tqarosurveys@lse.ac.uk** 


# **Study and Career Support Services**

#### **LSE LIFE**

LSE LIFE is the place to discover and develop the skills you'll need to reach your goals at LSE, whether they concern your academic work or other personal or professional pursuits. LSE LIFE is here to help you find your own ways to study and learn, think about where your studies might lead you, and make the most of your time at LSE. It is also the place to come to ask about the range of opportunities and services available across the School to help you achieve success, whatever 'success' means to you.

#### LSE LIFE offers:

- **Hands-on practical workshops** and **online resources** for effective reading, academic writing, critical thinking, managing your dissertation research, organising your time, and other key areas of university work.
- Constructive conversations and workshops to learn ways to adapt and thrive in new or challenging situations, including developing your skills for leadership; public speaking; connecting and collaborating with others; finding a healthy balance among study, work, rest, and fun; and thinking about life beyond university.
- One-to-one appointments with LSE LIFE study advisers for personalised advice on essays, participating in classes and seminars, revising for exams, or any other aspect of your studies at LSE. Or simply book an appointment on campus or online to talk through your ideas for an essay, a project, or your research.



- **Specialist advice** in areas like CV writing, English language, finding and referencing academic sources, research ethics and data management, statistics, and more offered on a one-to-one basis by colleagues and services across LSE.
- A space to meet and work together with students from other courses and departments.
- Group visits and walks to take advantage of what LSE and London have to offer.

Find out more at **Ise.ac.uk/Iselife**, check out workshop materials and other resources on Moodle or just drop by with any questions, or just to pick up a lollipop – LSE LIFE is on the ground floor of the Library, open Monday-Friday, 10am – 6pm.



#### **Listen to our podcasts**

LSE Library V

Language Centre V

LSE Careers >

LSE Generate V



## **LSE Library**

LSE Library is the major international library of the social sciences. The collections, both print and online, cover the discipline in the widest sense, and will support your studies and research.

The two main print book collections are:

- **The course collection**, located on the first floor, which holds multiple copies of essential books for your courses. Many of these titles are available online.
- **The main collection** is located across three floors, holding wider items for social sciences research.

You can use Library Search to find books and other materials for your studies via **Ise.ac.uk/library**. Once you have found what you need, write down its location to help you find it in the Library. To borrow books, use your LSE card and the self-service machines on the ground floor. Taught students can borrow up to 30 books at any one time. You can renew your books online by logging into your Library account at **Ise.ac.uk/library**. If you do not return books on time, you will be unable to borrow any more until your overdue item is returned or renewed. We do not charge fines on late returns.

Each department has a dedicated professional Librarian, a subject expert offering email support and in-person and online appointments to help you locate and access information resources on any topic. This support ranges from identifying key resources to support your studies to high-level systematic literature searching for researchers. They also provide expert help in managing references.

The Library is a focal point of the School and we are open seven days a week during term time and breaks and 24 hours daily from the beginning of the Winter term until the end of the examination period. There are over 2,300 study spaces, including group study rooms, and extensive IT facilities, including over 500 PCs, laptop points, a laptop loan service, wireless Internet access via eduroam, and photocopying and printing facilities.







## **Language Centre**

Whether you are an international student looking for support with your English, interested in taking a Language Centre course as part of your undergraduate degree, or want to learn or improve a language, the Language Centre can help.

If English is not your first language, there are plenty of ways you can improve and practise using the English language for your academic work. English for Academic Writing courses are available for any undergraduate or postgraduate student who does not have English as a first language and would like a weekly English language class to help with academic writing for coursework. You can find out more information on what is on offer and how to sign up at <a href="info.lse.ac.uk/current-students/lse-life/events/english-language-skills">info.lse.ac.uk/current-students/lse-life/events/english-language-skills</a>

You may be eligible to take a language, literature or linguistics course as part of your degree. As an LSE student you can also sign up for a non-degree language course at a discounted rate. As part of the **LSE Language Policy**, if you are a UK-EU undergraduate and you do not have a GCSE Grade 4 (or equivalent) in a language that is not your mother tongue, you are eligible to take a course for free!

For more information visit Ise.ac.uk/languages

#### **LSE Careers**

LSE Careers is here to work with you throughout your LSE journey – from helping you to find part-time work and internships, to providing opportunities for you to explore different sectors and connect with employers and alumni.

#### How do I get started?

Whether you're just beginning to explore your career options or have a clear idea of where you want to go, use LSE Careers to access a range of careers support, from events and job opportunities to resources and careers appointments. We also provide bespoke services for Disabled students and PhD students.


Explore our website (Ise.ac.uk/careers) to find:


- details about our services and how to access them.
- resources about career options.
- insight into employment sectors and recruitment processes.
- CV, cover letter and application form advice.
- details of what LSE graduates have gone on to do.

Log in to CareerHub (careers.lse.ac.uk), our online careers portal, to:

- register for careers events.
- browse jobs and opportunities.
- book a one-to-one appointment with a careers consultant.
- update your preferences to receive careers information relevant to your career interests.

Follow @LSECareers on **Instagram** and **TikTok** to stay up-to-date with upcoming events, expert advice and new resources.





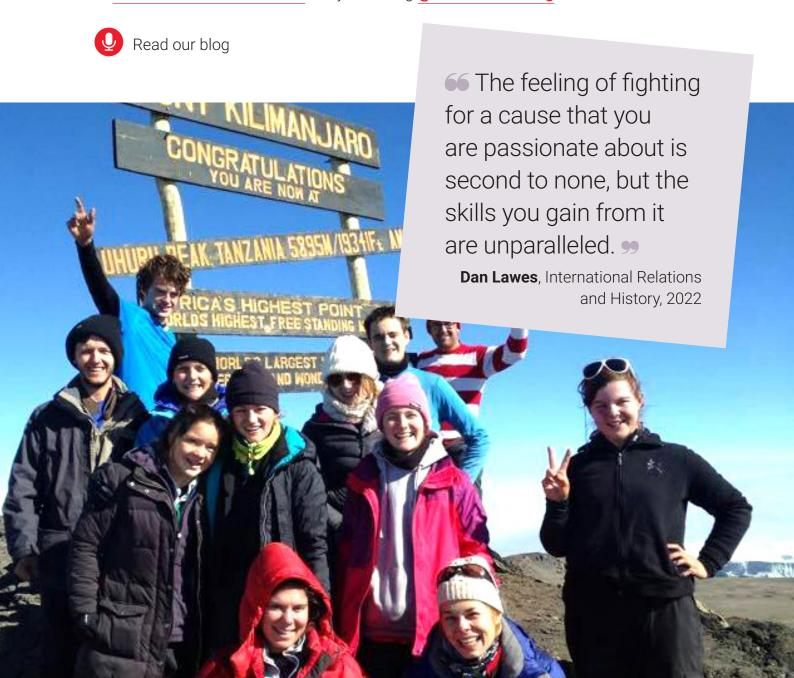
#### **LSE Volunteer Centre**

Volunteering is a great way to help develop new skills and meet new people whilst making a difference. The LSE Volunteer Centre is here to inspire and empower you to volunteer for causes that you are passionate about during your time at LSE.


We work with multiple organisations to provide you with short term and long-term volunteering opportunities across London, the UK and internationally. Throughout the year charities will be on campus to discuss their volunteering opportunities with you at our volunteering fairs and Charity Tuesdays.

We also know that students are busy, so we run a comprehensive one-off volunteering programme to make sure you can fit it in. Additionally, we can support you with starting your own volunteering project with fellow students.

You can find out more, as well as the advice and support we can offer, at **Ise.ac.uk/VolunteerCentre** or by following **@LSEVolunteering** 







#### **LSE Generate**

LSE Generate is the student home of entrepreneurship at LSE.

We welcome all students and alumni – from those starting their journey in developing entrepreneurial skills to those who have already launched their ventures and are looking for support. We specifically focus on supporting and scaling socially driven student ventures and have a presence here in the UK and across the globe (from Lisbon to Lagos!).

As a student, you'll have access to all of our startup resources as well as access to a variety of events created to expand your skills, give you the tools to excel, and help you network with like-minded founders. Our events vary from funding competitions, talks, workshops on a range of topics, skill development bootcamps, and even international treks!

Pop by and meet us in our co-working space (the GenDen) opposite the Student Services Centre on campus.

Discover more on our website <a href="Ise.ac.uk/generate">Ise.ac.uk/generate</a>, <a href="register with Generate">register with Generate</a> to receive our monthly newsletter, follow us on all our social media channels (Instagram, Facebook, Twitter) <a href="Quality output color: 100% output channels">QLSEGenerate</a>, or you can join our <a href="Slack community">Slack community</a> where ALL the action happens!

# **Equity, Diversity and Inclusion (EDI)**

#### What is EDI?

One of our guiding principles in Strategy 2030 is to sustain excellence through an inclusive and diverse community. We work to build a School – and a society – in which everyone is able to fulfil their potential, and everyone's contribution is valued.

Support and resources available:

**Safe Contacts**: LSE Safe Contacts are members of LSE staff who have received training and can offer a confidential "signposting" service for staff and students who have previously or are currently subjected to some form of bullying, harassment (including those based on protected characteristics under the Equality Act 2010: age, disability, gender reassignment, marriage and civil partnership, pregnancy and maternity, race, religion or belief, sex and sexual orientation), hate crimes or sexual violence.

Safe Contacts are often the first point of contact if you are unsure of what to do. They provide support to you and help you navigate what comes next. Find out more at **lse.ac.uk/safecontacts** 

**Report it Stop it**: If you have been subjected to, or witnessed, any form of bullying, harassment (including those based on protected characteristics under the Equality Act 2010: age, disability, gender reassignment, marriage and civil partnership, pregnancy and maternity, race, religion or belief, sex and sexual orientation), hate crimes or sexual violence and you want to report this to LSE, you can directly do it by using the online form Report it Stop it. This report can be completely anonymous. If you leave your contact details, the School's Deputy Head of Student Services will be able to get in touch to help with the next step.

Find out more at info.lse.ac.uk/making-a-choice/report-an-incident

**Ethics Module**: This online module has been designed for the whole School community with the aim of increasing understanding of the Ethics Code, the range of ethics policies that support the ethics principles, how they can be applied, and the importance of creating a culture in which individuals can and do raise any concerns that they may have.



**Consent.ed**: Consent.ed is an educational programme that explores issues around consent and provides an opportunity for us to discuss how we can look out for one another and create a respectful and inclusive campus. It is expected of students at LSE to take part in the Consent.ed sessions. It takes place over 2 platforms. The first step is completing a short online module at your own pace before taking part in the second step which is an in person 90-minute session. The session is led by 2 student facilitators.

As we recognise the sensitive nature of Consent.Ed, students who feel unable to participate for personal reasons can opt out.

More information can be found here: <a href="https://www.lsesu.com/support/consented/">https://www.lsesu.com/support/consented/</a>


**AccessAble**: Our partnership with AccessAble will help us to be proactive in improving the accessibility of our buildings, at a time when the LSE estate is undergoing major physical change.

**LGBT+ Role Models and Allies Directory**: Being an LGBT+ role model at LSE is about being a visible member of the LGBT+ community and a champion for LGBT+ issues.

**Rape Crisis**: Rape Crisis Centres provide frontline specialist, independent and confidential services for women and girls of all ages who've been subjected to any form of sexual violence, at any time in their lives. LSE has partnered with Rape Crisis so that any student or staff member can book appointments with a designated Sexual Violence Support Worker anytime. Find out more: <a href="mailto:info.lse.ac.uk/Making-a-choice/Sexual-violence-support-worker">info.lse.ac.uk/Making-a-choice/Sexual-violence-support-worker</a>

**Survivors UK**: LSE has recently partnered with Survivors UK and they can provide independent sexual violence advisor services to any man, boy, transgender or non-binary person in the LSE community. Any staff or student can book a 45 minute confidential appointment by emailing **isva@survivorsuk.org** 

If you would like to find out more about these and the information and support available to you, please contact the EDI Team at <a href="edi@lse.ac.uk">edi@lse.ac.uk</a>, or visit <a href="lse.ac.uk">lse.ac.uk</a>/<a href="equitydiversityinclusion">equitydiversityinclusion</a> where you can also find out more about our initiatives including the Race Equity Framework.



# Your Wellbeing and Health

## **Student Wellbeing Service (SWS)**

SWS brings together two specialist student facing services; the Disability and Mental Health Service (DMHS) and the Student Counselling Service (SCS), supported by the Wellbeing Team. SWS also facilitates the Peer Supporter Scheme. Student Wellbeing Services works with you to remove barriers and manage challenges to get the most out of your LSE experience. Visit Ise.ac.uk/studentwellbeing to access support.

#### **Student Counselling Service (SCS)**

SCS provides a professional, free and confidential service to help you with any personal problems that you may be experiencing. You can speak to a qualified and experienced counsellor about academic stresses, as well as personal and emotional difficulties.

Visit **Ise.ac.uk/counselling** to book a Wellbeing appointment to discuss whether counselling is the best option for you, and to explore further options available to you.

SCS also organises groups and workshops to support students experiencing stress, anxiety or other issues. Details of these groups can be found at <a href="mailto:info.lse.ac.uk/current-students/student-wellbeing/counselling-workshops">info.lse.ac.uk/current-students/student-wellbeing/counselling-workshops</a>

#### **Disability and Mental Health Service (DMHS)**

DMHS are the first point of contact for students with disabilities, long term medical and mental health conditions, and Specific Learning Difficulties such as dyslexia. DMHS can help you to create My Adjustments which is a way of putting in place agreed "reasonable adjustments" to support your studies. Visit **lse.ac.uk/disability** to find out more.

#### **Peer Supporters**

Peer Supporters give you the opportunity to talk to fellow students about anything that is worrying you. Peer Supporters are trained to offer confidential emotional support, help and reassurance. You can find out more about the scheme and arrange a chat with a Peer Supporter at Ise.ac.uk/peersupport

## My Adjustments

If you have a disability, long-term medical or mental health condition, you are advised to apply for My Adjustments (MA) as soon possible. The earlier that you let the Disability and Mental Health Service (DMHS) know about your condition, the earlier they can work with you to put appropriate support in place. Advisers in DMHS can potentially set up one-to-one learning support, mentoring and help you access assistive technology designed to remove barriers to studying. For more detailed information about My Adjustments, and to apply for My Adjustments, visit <a href="Issaec.uk/myadjustments">Issaec.uk/myadjustments</a>



You are likely to need to access medical care while you are at LSE, even if this is just for routine appointments. In the UK most health care is provided through the National Health Service (NHS).

You are typically eligible for free treatment on the NHS if you fall into one of the following categories:

- You are a UK resident
- You have a Student visa and have paid the Immigration Health Surcharge (IHS)
- You have applied for the EU Settlement Scheme and hold either Pre-settled or Settled status.

This list is not exhaustive and was correct at the time of print. The UK Council for International Student Affairs maintains an up-to-date listing on their website available at **ukcisa.org.uk** 

If you are unfamiliar with the NHS, search for "NHS Services explained" to find out more. You are usually required to register with a local General Practitioner's (GP) surgery before you can book an appointment. You should register as soon as possible and not wait until you are unwell. The nearest GP surgery is St Philips Medical Centre who are based on the second floor of Pethick-Lawrence House. This surgery will register most LSE students. For more information about the services offered and how to register please visit www.stphilipsmedicalcentre.co.uk or call 020 7611 5131.

Alternatively, you can find your nearest GP by using the GP finder function on the NHS website available at **nhs.uk** 

As well as dispensing medicines, pharmacies can also offer advice on common health problems. You do not need to make an appointment, just visit a pharmacy and ask to speak to the duty pharmacists. In an emergency you should dial **999** to call an ambulance. You can also visit your nearest accident and emergency (A&E) department at your local hospital or visit an Urgent Care Centre.

There is a lot more information about Health Care, including details about dentists and opticians, available at **Ise.ac.uk/studenthealth** 





#### **LSE Faith Centre**

The Faith Centre is open to students of all faiths and none. It is home to LSE's diverse religious activities, transformational interfaith leadership programmes, and provides spaces for worship, prayer, and quiet reflection.

#### Finding your feet

It can be challenging arriving in a new city for a new start. We want to help you settle into London and find a community that suits you – and there are lots of options!

We provide a space for LSESU Faith Societies to meet, worship, and plan their activities. Details of contact information for faith groups and other helpful information can be found in our **resources**.

#### Wellbeing

We host a range of wellbeing activities. Details of our regular classes can be found on the **Wellbeing page** and we always have **spaces** available for prayer, meditation, and reflection.

#### **Facilities**

The Faith Centre comprises Islamic Prayer Rooms, a space for silent prayer/meditation (The Cave), and a multifaith space (The Desert Room) which is bookable for LSESU Faith Societies or faith/wellbeing-based staff groups. Find out more here or email faithcentre@lse.ac.uk for booking enquiries.



#### Support

You can contact the Faith Centre Director and Chaplain to LSE, Revd Dr James Walters, on j.walters2@lse.ac.uk for confidential support regardless of your religion or belief.

You can also find contact details for our team of Associate Chaplains on our "People" page at **lse.ac.uk/faithcentre** 

#### **Beecken Faith and Leadership Programme**

Learn more about our flagship faith and leadership programme at <a href="Ise.ac.uk/faithcentre">Ise.ac.uk/faithcentre</a>. These programmes are free, extra-curricular modules for all students at LSE, providing opportunities to explore, question and challenge religious differences, and build relationships and transform attitudes across faiths.

#### **LSE Religion and Global Society**

The Faith Centre is also home to the Religion and Global Society research unit; an interdisciplinary unit conducting, coordinating and promoting religion-related social science research at LSE.

#### **LSE Religion and Global Society Blog**

The **LSE Religion and Global Society blog** is an interdisciplinary platform that explores the place and role of religion in our globalised world. The blog is a platform for experienced and early career academics, PhD and Masters research students, and other expert commentators to share their insights on this complex, wide-reaching topic. We welcome contributions from all researchers working on religion and global society.

If you are interested in contributing to the blog, have a look at our **guidelines** or get in touch with the editor Flora Rustamova at **f.d.rustamova@lse.ac.uk** 

#### **Religion Scholars Network**

This is a network for current LSE PhD candidates and post-doctoral researchers across departments whose research relates to the social scientific study of religion. This is a great opportunity to collaborate with other PhD candidates from different fields through informal events throughout the year to share your insights and challenges. For more information email Flora Rustamova at **f.d.rustamova@lse.ac.uk** 

Keep up-to-date with the Faith Centre: Twitter | Facebook | Instagram | LinkedIn | TikTok

Visit us: 2nd Floor, SAW Building, 1 Sheffield Street, WC2A 2AP

## **Exams and Assessments**

#### **Candidate numbers**

Your candidate number is a unique five-digit number that ensures that your work is marked anonymously. It is different to your student number and will change every year. Candidate numbers can be accessed in early Autumn term.

## **Exam timetables**

Course by course exam timetables will be available **online**. For January exams the timetable is usually available towards the end of Autumn term, for spring exams it is usually available towards the end of Winter term and for students taking in-year resit and deferral exams, it is usually available in late July. Closer to each exam season, you will also be given access to a personal exam timetable with your room and seat numbers.

Exam procedures >


Central exam adjustments >

Fit to sit policy

Deferral policy **V** 

Extension policy **Y** 

Exceptional circumstances >



## **Exam procedures**

Anybody taking exams at LSE must read the Exam Procedures for Candidates. It contains all the information that you need to know and is updated each year.

The document is less than fifteen pages and covers topics ranging from candidate numbers, permitted materials and e-exams to what to do if things go wrong. You can download your copy at **lse.ac.uk/exams** 

You may only use a calculator in an exam if this is permitted by the relevant academic department. If you are permitted a calculator, it must be one of the approved models. For more information on the types of calculators allowed, please read the Exam Procedures for Candidates. If you bring an alternative model it will be removed by invigilators and no replacement will be given. The permitted calculators are readily available in many supermarkets, online retailers and in the LSE Shop.

## **Central exam adjustments**

Central Exam Adjustments (CEAs) can be made if you have a documented medical, physical or mental health condition and/or a specific learning difficulty such as dyslexia or dyspraxia. The purpose of CEAs is to provide an environment that gives all students an equal opportunity in exams. These adjustments are confidential and will not be listed on your degree certificate or transcript. In most cases you should apply for CEAs as part of getting your My Adjustments in place. However, there is a different process for applying for CEAs for short-term, unexpected, conditions. For more information visit **lse.ac.uk/CEA** 

## Fit to sit policy

By attempting any type of assessment, including but not limited to sitting exams, submitting coursework, class participation, presentations, or dissertations, you are declaring yourself fit to do so. If you have experienced disruption to your studies (including but not limited to illness, injury or personal difficulties) you must think carefully about whether you should attempt the assessment or whether you should consider requesting an extension or deferring the assessment. Requests for an extension or deferral must be made in advance of the assessment deadline.

## **Deferral policy**

If you feel you require more time to submit the work than an extension would normally allow, or the assessment in question has a static deadline e.g., an exam or take home assessment released on a specific date, you should consider requesting a deferral. You must submit the deferral form and evidence in advance of the submission deadline or starting time of an exam. For more information visit <code>lse.ac.uk/deferral</code>

## **Extension policy**

If you have difficulties in the lead up to an assessment deadline but think you may be able to successfully submit if you had extra time, you can seek an extension request. You must make this request before the deadline has taken place and you will need permission from the Chair of your Sub-Board of Examiners of the Department that the corresponding module belongs to, to do this. For more information visit <a href="Iseac.uk/">Iseac.uk/</a> extensionpolicy

## **Exceptional Circumstances**

You should submit an Exceptional Circumstances Form and corroborating evidence to the Student Services Centre if there are any circumstances which you feel may have affected your performance. These could include (but are not limited to):

- missing an assessment which you did not defer, or submitting an assessment late and incurring penalties
- experiencing difficulties which could have affected your academic performance in an exam or coursework
- adjustments such as CEAs, My Adjustments or deadline extensions that you feel were insufficient to compensate for the impact of your circumstances
- a late diagnosis of a condition meaning that you could not apply for adjustments until after you had completed some or all assessments.

Submitting an EC Form is the only way for you to alert the Exam Boards to the circumstances which may have affected your performance. For more information visit **Ise.ac.uk/exceptionalcircumstances** 



## Assessment Misconduct

All summative assessments that you submit to the School are subject to the School's Regulations on Assessment Offences. You are expected to have read and acknowledged these regulations before you submit your work to the School. If you are found to have committed an assessment offence, such as plagiarism, exam misconduct, collusion, contract cheating or using Artificial Intelligence software, you could be expelled from the School. For more information and support regarding the School's expected standards of academic integrity visit **Ise.ac.uk/assessmentdiscipline** 

When you submit your summative (assessments that count towards your mark in a course) assessments to the School you are expected to have read and understood the following academic integrity statement:

By submitting work to the School you confirm you will abide by and uphold the School's Code of Good Practice, Ethics Code and academic integrity as outlined in the School's Regulations on Assessment Offences and Department guidance and you also confirm that:

- the work in this assessment is solely your own; and
- you have not conferred or colluded with anyone in producing this specific assessment\*; and
- you understand the use of AI tools to help with any part of your assessment is strictly prohibited unless some use is permitted as defined by the Department responsible for the assessment (see Departmental guidance); and
- where necessary, you have clearly cited and referenced the work of others appropriately to make clear which parts are your own work; and
- your submission does not re-use substantial/verbatim materials you have previously submitted to the School or elsewhere. To note, in some cases expanding on earlier formative or summative work may be permitted as defined by the Department responsible for the assessment (see Departmental guidance); and
- you understand the School has the right to ask you questions about the originality of your work if deemed necessary.

\*It is acceptable to consult with LSE LIFE for general study skills questions but not questions specific to the content of a particular assessment.

You can seek advice about the School's rules regarding academic integrity from the Library (visit **Ise.ac.uk/library**) and LSELIFE (visit **Ise.ac.uk/lse-life**)

You should also ensure that you adhere to the School's Research Ethics Policy and Procedures where appropriate when conducting research. Failure to obtain the necessary Ethics Approval for your research could result in your conduct being considered under the School's Research Misconduct Procedure. For more information visit **Ise.ac.uk/ethics** 

# **Results and Classification**

#### **Results**

Final results are available once the relevant School Board of Examiners has ratified them. Provisional results are available for students taking January exams and for 12 month master's students.

Results are not released to students who owe debts to the School.

For more information on how and when results are released visit Ise.ac.uk/results

If you need to take a deferred or resit assessment, more information about the resit period can be found at **lse.ac.uk/re-entry** 

Classification schemes >

Transcripts >

Degree certificate >





## **Classification schemes**

Degrees are awarded according to the classification scheme. These schemes are applied by the Boards of Examiners when they meet to ratify your results. You can find the classification schemes at **Ise.ac.uk/calendar** 

## **Transcripts**

Continuing students can request <u>intermediate transcripts</u> through the Student Services Centre immediately after ratified results have been published. Final transcripts are made available electronically through Digitary which allows them to be easily shared.

For more information about final transcripts please visit **lse.ac.uk/transcripts** 

## **Degree certificate**

Depending on when you are awarded your degree, you may have the opportunity to collect your certificate at graduation. Any certificates that are not collected are posted to the permanent home address we have on record. For more information, please visit **lse.ac.uk/degreecertificates** 

# **Fees and Finance**

#### **Fees**

All administration around your fees is handled by the Fees, Income and Credit Control Team.

LSE offers two options for payment of your tuition fees. You can either pay them in full prior to enrolment or by payment plan. If you have not paid your fees in full before you enrol you will be placed on a termly payment plan. You are expected to pay one third of your fees by:

28 October 2023 28 January 2024 28 April 2024

For payment plan options relating to Executive programmes please see Instalment options Executive Programmes.

For tuition fee levels please visit **lse.ac.uk/tableoffees** 


To pay online or to find out about the different payment methods available, visit **lse.ac.uk/feepayments** 

Once you are enrolled you can access your financial details at any time to review your tuition and accommodation fees, invoices, payments and instalment arrangements by accessing the Student Finance Hub. Please visit our webpage to get full details **lse.ac.uk/ficc** 

Unfortunately, it is not possible for you to pay in person.

The Fees, Income and Credit Control Office also run support services for students who wish to discuss fees, loans and payment related enquiries. For further information, please visit **Ise.ac.uk/ficc** 

For full details regarding tuition fees, charging policy, payment and instalment options, visit **lse.ac.uk/feespolicy** 





## **Financial Support Office**

The Financial Support Office is responsible for administering a variety of scholarships, bursaries and funds for registered students. Please contact us if you have any questions about your LSE funding or have any funding related queries.

If you experience financial difficulties, contact us as soon as possible to talk about your options.


Phone, email or join a one-to-one Zoom Drop-in Session: Ise.ac.uk/financialdropin

Contact details:

Financial Support Office

+44 (0)20 7955 6609

financial-support@lse.ac.uk | lse.ac.uk/financialsupport



## **Codes and Charters**

#### **LSE Academic Code**

LSE's Academic Code sets out what we are doing to deliver a consistent student experience across our School, and clarifies what you can expect from an LSE education.

The Academic Code brings together key principles that underpin students' education into a School-wide policy. Developed in partnership with LSE Students' Union, it sets the baseline to build on in four key areas: teaching standards, academic support, assessment and feedback, and student voice – areas that students have told us matter the most to them.

Read the Academic Code in full.

#### The Student Charter

Our Student Charter, written by students and staff, sets out how LSE's mission and ethos are reflected in the education you can expect to receive at the School, and in the diverse, equitable and inclusive community that we all contribute to and value.

The charter covers:

- Your education what an LSE education is and how you can make the most of it
- Our community what it means to be part of the LSE community and how to contribute
- Your future, our future how to inspire future generations of LSE students.

Find out more about the charter and **read the full version** online.

## **Codes of Good Practice**

The Codes of Good Practice explain the responsibilities and requirements of both staff and students.

They set out what you can expect from your department in relation to your teaching and learning experience. The codes cover areas like the roles and responsibilities of Academic Mentors and Departmental Tutors, the structure of teaching at LSE and exams and assessment. The codes also lay out your responsibilities as a member of our community. You can find the codes of practice in the **LSE calendar**.





## **The Ethics Code**

The Ethics Code details the principles by which the whole LSE community are expected to act.

We expect the highest possible ethical standards from all staff, students and governors. The Ethics Code sets out the School's commitment to the six ethics principles:

- Responsibility and Accountability
- Integrity
- Intellectual Freedom
- Equality of Respect and Opportunity
- Collegiality
- Sustainability

Learn more about the **Ethics Code**.

## **Research Ethics**

If you conduct research, you'll need to follow the Research Ethics policy and procedures.

Find **resources, training and support on LSE research ethics**. If you have any questions regarding research ethics or research conduct, please email **research.ethics@lse.ac.uk** 

# **Systems and Online Resources**

## **Need IT help?**

- Visit the Tech Centre on the first floor of the library Lionel Robbins building (LRB)
- Email: tech.support@lse.ac.uk
- Call: 020 7107 5000


The Tech Centre is open seven days a week during term time and offers a range of services including laptop surgery. For further information visit <a href="info.lse.ac.uk/current-students/dts">info.lse.ac.uk/current-students/dts</a>

Student Hub >

Moodle **V** 

Reset your IT password >

Email 🛂



#### **Student Hub**

The Student Hub is LSE's app, designed to help you navigate your day-to-day life at LSE. With the Student Hub, you can:

- View your timetable and upcoming deadlines
- Find your way around with the campus map
- Follow your department, LSE events, Careers, the Students' Union and more to keep up to date with news and events from around LSE
- Book appointments with academic staff (office hours) or support services.

Available on iOS and Android app stores or as a web app at studenthub.lse.ac.uk







#### Moodle

Moodle is LSE's virtual learning environment.

The majority of taught courses have a corresponding course on Moodle, the online learning platform used at LSE. Moodle courses contain essential resources such as lecture slides, lecture recordings and reading lists. Moodle also enables activities such as quizzes and discussion forums and allows for online assignment submission, marking and feedback. How Moodle is used is determined by the course convenor and so this may vary from course to course. LSE also provides a Moodle Archive service which provides teachers and students with a snapshot of previous year's courses.

You can access Moodle by visiting moodle.lse.ac.uk

## Reset your IT password

You can reset your own IT password at the LSE Password website

## **Multi-Factor Authentication (MFA)**

MFA provides an extra layer of security on top of your username and password when you access our resources online – providing increased protection against cyber-attacks.

Once set up, it is easy to use and manage via the link below: Ise.ac.uk/mfa

### **Email**

LSE will use your LSE email address to communicate with you, so check it regularly.


Microsoft Outlook is available on all public PCs. You can also access your email off-campus using webmail (**mail.lse.ac.uk**) or on the move via the outlook app. For help setting up email on your device search "LSE mobile email setup".

Microsoft Office 365 @ LSE >

Training and Development System 🔽

Information security awareness training





## Microsoft Office 365 @ LSE

All our students are eligible for a free copy of Microsoft Office 365 on their personal computers and devices.

**Microsoft Office 365** 

## **Training and Development System**

The Training and Development System allows you to book a place on many of the personal development opportunities offered around LSE.

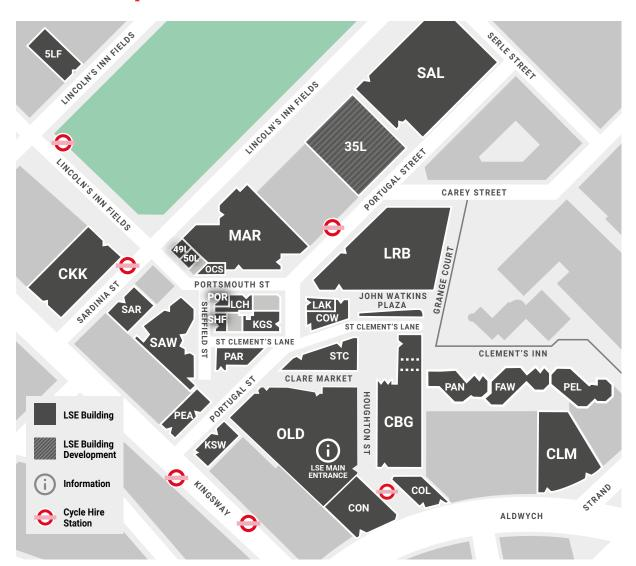
You can access the Training and Development System at <a href="mailto:apps.lse.ac.uk/training-system">apps.lse.ac.uk/training-system</a>
Login using your LSE username and password.

## Information security awareness training

The LSE Cyber Security Awareness Training can be self-enrolled at **Course: LSE Cyber Security Awareness Training**. We strongly advise you to complete the training which equips you with the skills to spot phishing emails, keep your data and devices safe, and protect your privacy.

More tips are available at Ise.ac.uk/cyber

## **LSE Campus**



## Key

CBG	Centre Building
CKK	Cheng Kin Ku

Building

**CLM** Clement House **COL** Columbia House

OOL OOIGITIBIG FIOGS

**CON** Connaught House

**COW** Cowdray House **FAW** Fawcett House

KGS King's Chambers

KSW 20 Kingsway

**LAK** Lakatos Building

**LCH** Lincoln Chambers **35L** 35 Lincoln's Inn Fields

**49L** 49 Lincoln's Inn Fields (Coopers)

Fields

**LRB** Lionel Robbins Building, Library

MAR The Marshall Building

**OLD** Old Building

ocs Old Curiosity Shop

PAN Pankhurst House

PAR Parish Hall

**PEA** Peacock Theatre

**PEL** Pethick-Lawrence House

POR 1 Portsmouth Street

SAR Sardinia House

**SAW** Saw Swee Hock

Student Centre

SHF Sheffield StreetSAL Sir Arthur Lewis

Building

**STC** St Clement's Clare Market



#### **Disabled Access**

After 6.30pm, please call Security Control on **020 7955 6200** to ensure that any disabled access doors are open. Also see: **Accessibility map [PDF]** For access to 20 Kingsway, please call security staff on **020 7955 6200** to set up the portable ramp in the entrance foyer.

#### **Access Guides to LSE buildings**

AccessAble have produced detailed access guides to the LSE campus and residences, and route maps between key locations. These access guides, and route maps, are now **available online**.

#### Ise.ac.uk/Mathematics



#### **Department of Mathematics**

The London School of Economics and Political Science Houghton Street London WC2A 2AE

E: maths.info@lse.ac.uk

T: +44 (0)20 7955 7732

# This information can be made available in alternative formats, on request. Please contact maths.info@lse.ac.uk

The London School of Economics and Political Science is a School of the University of London. It is a charity and is incorporated in England as a company limited by guarantee under the Companies Acts (Reg no 70527).

The School seeks to ensure that people are treated equitably, regardless of age, disability, race, nationality, ethnic or national origin, gender, religion, sexual orientation or personal circumstances.

Design: LSE Design Unit (info.lse.ac.uk/staff/divisions/communications-division/design-unit)

Photography: Cover image Chris Liverani, Unsplash (unsplash.com). Internal photography: Nigel Stead, LSE School Photographer and Maria Moore. Please note: a number of photographs in this document were taken before UK social-distancing guidance was in place. LSE takes every step to ensure the safety of all students and staff.